

SCHOOL PERFORMANCE FACT SHEET CALENDAR YEARS 2021 & 2022

Business Management, AA – 13 Months

On-Time Completion Rates (Graduation Rates)

Includes data for the two calendar years prior to reporting.

Calendar Year	Number of Students Who Began the Program	Students Available for Graduation	Number of On-Time Graduates	On-Time Completion Rate
2021	15	15	5	33%
2022	9	9	3	33%

Student's Initials:	Date:

Initial only after you have had sufficient time to read and understand the information.

Students Completing Within 150% of the Published Program Length

Calendar Year	Number of Students Who Began the Program	Students Available for Graduation	150% Graduates	150% Completion Rate
2019	13	13	9	69%
2020	16	16	9	56%
2021	15	15	5	33%
2022	9	9	3	33%

Student's Initials:		Date:
---------------------	--	-------

Initial only after you have had sufficient time to read and understand the information.



Job Placement Rates

Includes data for the two calendar years prior to reporting.

Calendar Year	Number of Students Who Began Program	Number of Graduates	Graduates Available for Employment	Graduates Employed in the Field	Placement Rate % Employed in the Field
2021	15	5	5	4	80%
2022	9	3	3	1	33%

You may obtain from the institution a list of the employment positions determined to be in the field for which a student received education and training by contacting the Director of Career Services.

Gainfully Employed Categories

Includes data for the two calendar years prior to reporting.

Part-Time vs. Full-Time Employment

Calendar Year	Graduates Employed in the Field 20-29 Hours per Week	Graduates Employed in the Field at Least 30 Hours per Week	Total Graduates Employed in the Field
2021	2	2	4
2022	0	1	1

Student's Initials:	Date:	
Initial only after you	have had sufficient time to	read and understand the information



Single Position vs. Concurrent Aggregated Position

Calendar Year	Graduates Employed in the Field in a Single Position	Graduates Employed in the Field in Concurrent Aggregated Positions	Total Graduates Employed in the Field
2021	4	0	4
2022	1	0	1

Self-Employed / Freelance Positions

Calendar Year	Graduates Employed who are Self- Employed or Working Freelance	Total Graduate Employed in the Field
2021	1	4
2022	0	1

Institutional Employment

Calendar	Graduates Employed in the Field who are	Total Graduates
Year	Employed by the Institution, an Employer	Employed in the
	Owned by the Institution, or an Employer	Field
	who Shares Ownership with the Institution.	
2021	0	4
2022	0	1

Student's Initials:	Date:	
•		

Initial only after you have had sufficient time to read and understand the information.



License Examination Passage Rates

Includes data for the two calendar years prior to reporting. This program does not have a license examination.

Calendar Year	Number of Graduates in Calendar Year	Number of Graduates Taking Exam	Number Who Passed First Available Exam	Number Who Failed First Available Exam	Passage Rate
2021	NA	NA	NA	NA	NA
2022	NA	NA	NA	NA	NA

Licensure examination passage data is not available from the state agency administering the examination. We are unable to collect data from 0 graduates.

Student's Initials:	Date:
Initial only after you have had s	ufficient time to read and understand the information.



Salary and Wage Information

Includes data for the two calendar years prior to reporting.

Annual salary and wages reported for graduates employed in the field.

Calen	Graduat	Gradu	\$15,	\$30,	\$35,	\$40,	\$45,	\$50 ,	No
dar	es	ates	001 -	001 -	001 -	001 -	001 -	001 -	Salar
Year	Availabl	Emplo	\$20 ,	\$35,	\$40,	\$45,	\$50 ,	\$55 ,	y
	e for	yed in	000	000	000	000	000	000	Repor
	Employ	Field							ted
	ment								
2021	5	4	1	1	0	1	0	1	0
2022	3	1	0	0	0	1	0	0	0

A list of sources used to substantiate salary disclosures is available from the school. Please see the Director of Career Services.

Student's Initials:	Date:
Initial only after you have had	sufficient time to read and understand the information.

Cost of Educational Program

Total charges for the program for students completing on-time in 2022: \$34,093. Total charges may be higher for students that do not complete on-time.

Total charges for the program for students completing on-time in 2021: \$31,766. Total charges may be higher for students that do not complete on-time.

Student's Initials:	Date:				
Initial only after you have had sufficient time to read and understand the information.					



Federal Student Loan Debt at Platt College

Calendar Year(s)	Most recent three-year cohort default rate, as reported by the United State Department of Education. ¹	The percentage of enrolled students in 2021/2022 receiving federal student loans to pay for this program.	The average amount of federal student loan debt of 2021/2022 graduates who took out federal student loans at this institution:	The percentage of graduates in 2021/2022 who took out federal student loans to pay for this program.
2021	0.70%	67%	\$17,636	26%
2022	0.00%	80%	\$16,706	100%

¹The percentage of students who defaulted on their federal student loans is called the Cohort Default Rate (CDR). It shows the percentage of this school's students who were more than 270 days (9 months) behind on their federal student loans within three years of when the first payment was due. This is the most recent CDR reported by the U.S. Department of Education.

Student's Initials: ______ Date: ______

Initial only after you have had sufficient time to read and understand the information	mation.
--	---------





This fact sheet is filed with the Bureau for Private Postsecondary Education. Regardless of any information you may have relating to completion rates, placement rates, starting salaries, or license exam passage rates, this fact sheet contains the information as calculated pursuant to state law.

Any questions a student may have regarding this fact sheet that have not been satisfactorily answered by the institution may be directed to the Bureau for Private Postsecondary Education at 1747 N. Market Blvd, Suite 225, Sacramento, CA 95834, www.bppe.ca.gov, toll-free telephone number (888)370-7589 or by fax (916)263-1897.

Student Name – Print	
Student Signature	Date
School Official	Date



Definitions

- "Number of Students who Began the Program" means the number of students who began a program who were scheduled to complete the program within 100% of the published program length within the reporting calendar year and excludes all students who cancelled during the cancellation period.
- "Students Available for Graduation" is the number of students who began the program minus the number of students who have died, been incarcerated, or been called to active military duty.
- "Number of On-time Graduates" is the number of students who completed the program within 100% of the published program length within the reporting calendar year.
- "On-time Completion Rate" is the number of on-time graduates divided by the number of students available for graduation.
- "150% Graduates" is the number of students who completed the program within 150% of the program length (includes on-time graduates).
- "150% Completion Rate" is the number of students who completed the program in the reported calendar year within 150% of the published program length, including on-time graduates, divided by the number of students available for graduation.
- "Graduates Available for Employment" means the number of graduates minus the number of graduates unavailable for employment.
- "Graduates Unavailable for Employment" means the graduates who, after graduation,
 die, become incarcerated, are called to active military duty, are international students that
 leave the United States or do not have a visa allowing employment in the United States,
 or continuing their education in an accredited or bureau-approved postsecondary
 institution.
- "Graduates Employed in the Field" means graduates who beginning within six months after a student completes the applicable educational program are gainfully employed, whose employment has been reported, and for whom the institution has documented verification of employment. For occupations for which the state requires passing an examination available after a student completes an applicable educational program.
- "Placement Rate Employed in the Field" is calculated by dividing the number of graduates gainfully employed in the filed by the number of graduates available for employment.
- "Number of Graduates Taking Exam" is the number of graduates who took the first available exam in the reported calendar year.
- "First Available Exam Date" is the date for the first available exam after a student completed a program.





- "Passage Rate" is calculated by dividing the number of graduates who passed the exam by the number of graduates who took the reported licensing exam.
- "Number Who Passed First Available Exam" is the number of graduates who took and passed the first available licensing exam after completing the program.
- "No Salary Information Reported" is the number of graduates for whom, after making reasonable attempts, the school was not able to obtain salary information.



Student's Right To Cancel

- 1. You may cancel your contract for school, without any penalty or obligation up to and including the seventh calendar day following your first class session as described in the Notice of Cancellation form that will be given to you at the first class you attend.
 - Read the Notice of Cancellation form for an explanation of your cancellation rights and responsibilities. If you have lost your Notice of Cancellation form, ask the school for a sample copy.
- 2. After the end of the cancellation period, you also have the right to stop school at any time, and you have the right to receive a refund for the part of the course not taken. Your refund rights are described in the contract. If you have lost your contract, ask the school for a description of the refund policy
- 3. If the school closes before you graduate, you may be entitled to a refund. Contact the Bureau for Private Postsecondary Education at the address and telephone number printed below for information.
- 4. If you have any complaints, questions, or problems which you cannot work out with the school, write or call:

Bureau for Private Postsecondary Education PO Box 980818 Sacramento, CA 95798-0818 (916) 574-7774

Student's Initials:	Date:	
Initial only after you have	e had sufficient time to read	l and understand the information



SCHOOL PERFORMANCE FACT SHEET CALENDAR YEARS 2021 & 2022

Business Management Hybrid, AA – 13 Months

On-Time Completion Rates (Graduation Rates)

Includes data for the two calendar years prior to reporting.

Calendar Year	Number of Students Who Began the Program	Students Available for Graduation	Number of On-Time Graduates	On-Time Completion Rate
2021	*	*	*	*
2022	*	*	*	*

Student's Initials:		Date:				
Initial only after y	you have had s	ufficient time	to read and	understand	the information	۱.

Students Completing Within 150% of the Published Program Length

Calendar	Number of	Students	150%	150%
Year	Students Who	Available for	Graduates	Completion
	Began the	Graduation		Rate
	Program			
2019	*	*	*	*
2020	*	*	*	*
2021	*	*	*	*
2022	*	*	*	*

Student's Initials:		Date:				
Initial only after	you have had s	ufficient time t	o read and u	nderstand tl	he information	•



Job Placement Rates

Includes data for the two calendar years prior to reporting.

Calendar Year	Number of Students Who Began Program	Number of Graduates	Graduates Available for Employment	Graduates Employed in the Field	Placement Rate % Employed in the Field
2021	*	*	*	*	*
2022	*	*	*	*	*

You may obtain from the institution a list of the employment positions determined to be in the field for which a student received education and training by contacting the Director of Career Services.

Gainfully Employed Categories

Includes data for the two calendar years prior to reporting.

Part-Time vs. Full-Time Employment

Calendar Year	Graduates Employed in the Field 20-29 Hours per Week	Graduates Employed in the Field at Least 30 Hours per Week	Total Graduates Employed in the Field
2021	*	*	*
2022	*	*	*

Student's Initials:		Date:		_			
Initial only after v	you have had s	ufficient t	ime to read	d and un	derstand t	he informa	tion.



Single Position vs. Concurrent Aggregated Position

Calendar Year	Graduates Employed in the Field in a Single Position	Graduates Employed in the Field in Concurrent Aggregated Positions	Total Graduates Employed in the Field
2021	*	*	*
2022	*	*	*

Self-Employed / Freelance Positions

Calendar Year	Graduates Employed who are Self- Employed or Working Freelance	Total Graduate Employed in the Field
2021	*	*
2022	*	*

Institutional Employment

Calendar	Graduates Employed in the Field who are	Total Graduates
Year	Employed by the Institution, an Employer	Employed in the
	Owned by the Institution, or an Employer	Field
	who Shares Ownership with the Institution.	
2021	*	*
2022	*	*

Student's Initials:	Date:
Initial only after you have had	sufficient time to read and understand the information.



License Examination Passage Rates

Includes data for the two calendar years prior to reporting. This program does not have a license examination.

Calendar Year	Number of Graduates in Calendar Year	Number of Graduates Taking Exam	Number Who Passed First Available Exam	Number Who Failed First Available Exam	Passage Rate
2021	NA	NA	NA	NA	NA
2022	NA	NA	NA	NA	NA

Licensure examination passage data is not available from the state agency administering the examination. We are unable to collect data from 0 graduates.

Student's Initials:	Date:
Initial only after you have had s	ufficient time to read and understand the information.



Salary and Wage Information

Includes data for the two calendar years prior to reporting.

Annual salary and wages reported for graduates employed in the field.

Cale	Gradu	Grad	\$10 ,	\$15,	\$25,	\$30,	\$35,	\$40,	\$45,	\$50 ,	No
ndar	ates	uates	001	001	001	001	001	001	001	001	Sala
Year	Availa	Empl	-	-	-	-	-	-	-	-	ry
	ble for	oyed	\$15 ,	\$20,	\$30,	\$35,	\$40 ,	\$45,	\$50 ,	\$55 ,	Rep
	Emplo	in	000	000	000	000	000	000	000	000	orte
	yment	Field									d
2021	*	*	*	*	*	*	*	*	*	*	*
2022	*	*	*	*	*	*	*	*	*	*	*

A list of sources used to substantiate salary disclosures is available from the school. Please see the Director of Career Services.

Student's Initials:	Date:
Initial only after you have had s	ufficient time to read and understand the information.

Cost of Educational Program

Total charges for the program for students completing on-time in 2022: \$34,093. Total charges may be higher for students that do not complete on-time.

Total charges for the program for students completing on-time in 2021: \$31,766. Total charges may be higher for students that do not complete on-time.

Initial only after you have had	sufficient time to read and understand the information.
Student's Initials:	Date:



Federal Student Loan Debt at Platt College

Calendar	Most recent	The	The average	The
Year(s)	three-year	percentage of	amount of	percentage of
	cohort default	enrolled	federal student	graduates in
	rate, as	students in	loan debt of	2021/2022
	reported by	2021/2022	2021/2022	who took out
	the United	receiving	graduates who	federal
	State	federal	took out	student loans
	Department of	student loans	federal student	to pay for this
	Education. ¹	to pay for this	loans at this	program.
		program.	institution:	
2021	0.70%	*	\$17,636	*
2022	0.00%	*	\$16,706	*

¹The percentage of students who defaulted on their federal student loans is called the Cohort Default Rate (CDR). It shows the percentage of this school's students who were more than 270 days (9 months) behind on their federal student loans within three years of when the first payment was due. This is the most recent CDR reported by the U.S. Department of Education.

Student's Initials:	Date:
---------------------	-------

Initial only after you have had sufficient time to read and understand the information.





This fact sheet is filed with the Bureau for Private Postsecondary Education. Regardless of any information you may have relating to completion rates, placement rates, starting salaries, or license exam passage rates, this fact sheet contains the information as calculated pursuant to state law.

Any questions a student may have regarding this fact sheet that have not been satisfactorily answered by the institution may be directed to the Bureau for Private Postsecondary Education at 1747 N. Market Blvd, Suite 225, Sacramento, CA 95834, www.bppe.ca.gov, toll-free telephone number (888)370-7589 or by fax (916)263-1897.

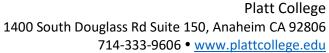
Student Name – Print		
Student Signature	Date	
School Official	Date	

*This program is new. Therefore, the number of students who graduate, the number of students who are placed, or the starting salary you can earn after finishing the educational program are unknown at this time. Information regarding general salary and placement statistics may be available for government sources or from the institution, but is not equivalent to actual performance data. This program was approved by the Bureau on 3/24/2021. As of 12/1/2024, two full years of data for this program will be available.



Definitions

- "Number of Students who Began the Program" means the number of students who began a program who were scheduled to complete the program within 100% of the published program length within the reporting calendar year and excludes all students who cancelled during the cancellation period.
- "Students Available for Graduation" is the number of students who began the program minus the number of students who have died, been incarcerated, or been called to active military duty.
- "Number of On-time Graduates" is the number of students who completed the program within 100% of the published program length within the reporting calendar year.
- "On-time Completion Rate" is the number of on-time graduates divided by the number of students available for graduation.
- "150% Graduates" is the number of students who completed the program within 150% of the program length (includes on-time graduates).
- "150% Completion Rate" is the number of students who completed the program in the reported calendar year within 150% of the published program length, including on-time graduates, divided by the number of students available for graduation.
- "Graduates Available for Employment" means the number of graduates minus the number of graduates unavailable for employment.
- "Graduates Unavailable for Employment" means the graduates who, after graduation,
 die, become incarcerated, are called to active military duty, are international students that
 leave the United States or do not have a visa allowing employment in the United States,
 or continuing their education in an accredited or bureau-approved postsecondary
 institution.
- "Graduates Employed in the Field" means graduates who beginning within six months after a student completes the applicable educational program are gainfully employed, whose employment has been reported, and for whom the institution has documented verification of employment. For occupations for which the state requires passing an examination available after a student completes an applicable educational program.
- "Placement Rate Employed in the Field" is calculated by dividing the number of graduates gainfully employed in the filed by the number of graduates available for employment.
- "Number of Graduates Taking Exam" is the number of graduates who took the first available exam in the reported calendar year.





- "First Available Exam Date" is the date for the first available exam after a student completed a program.
- "Passage Rate" is calculated by dividing the number of graduates who passed the exam by the number of graduates who took the reported licensing exam.
- "Number Who Passed First Available Exam" is the number of graduates who took and passed the first available licensing exam after completing the program.
- "No Salary Information Reported" is the number of graduates for whom, after making reasonable attempts, the school was not able to obtain salary information.



Student's Right To Cancel

1. You may cancel your contract for school, without any penalty or obligation up to and including the seventh calendar day following your first class session as described in the Notice of Cancellation form that will be given to you at the first class you attend.

Read the Notice of Cancellation form for an explanation of your cancellation rights and responsibilities. If you have lost your Notice of Cancellation form, ask the school for a sample copy.

- 2. After the end of the cancellation period, you also have the right to stop school at any time, and you have the right to receive a refund for the part of the course not taken. Your refund rights are described in the contract. If you have lost your contract, ask the school for a description of the refund policy
- 3. If the school closes before you graduate, you may be entitled to a refund. Contact the Bureau for Private Postsecondary Education at the address and telephone number printed below for information.
- 4. If you have any complaints, questions, or problems which you cannot work out with the school, write or call:

Bureau for Private Postsecondary Education PO Box 980818 Sacramento, CA 95798-0818 (916) 574-7774

Student's Initials:	Date:	
Initial only after you hav	ve had sufficient time to read	and understand the information



SCHOOL PERFORMANCE FACT SHEET CALENDAR YEARS 2021 & 2022

Criminal Justice, AA – 15 months

On-Time Completion Rates (Graduation Rates)

Includes data for the two calendar years prior to reporting.

Calendar Year	Number of Students Who Began the Program	Students Available for Graduation	Number of On-Time Graduates	On-Time Completion Rate
2021	17	17	5	29%
2022	11	11	6	55%

Dudent 5 militais.	Student's Initials:	Date:
--------------------	---------------------	-------

Initial only after you have had sufficient time to read and understand the information.

Job Placement Rates

Includes data for the two calendar years prior to reporting.

Calendar Year	Number of Students Who Began Program	Number of Graduates	Graduates Available for Employment	Graduates Employed in the Field	Placement Rate % Employed in the Field
2021	17	7	1	0	0%
2022	11	6	4	2	50%

You may obtain from the institution a list of the employment positions determined to be in the field for which a student received education and training by contacting the Director of Career Services.



Gainfully Employed Categories

Includes data for the two calendar years prior to reporting.

Part-Time vs. Full-Time Employment

Calendar Year	Graduates Employed in the Field 20-29 Hours per Week	Graduates Employed in the Field at Least 30 Hours per Week	Total Graduates Employed in the Field
2021	0	0	0
2022	2	0	2

Student's Initials:	Date:
	

Initial only after you have had sufficient time to read and understand the information.

Single Position vs. Concurrent Aggregated Position

Calendar Year	Graduates Employed in the Field in a Single Position	Graduates Employed in the Field in Concurrent Aggregated Positions	Total Graduates Employed in the Field
2021	0	0	0
2022	2	0	2

Self-Employed / Freelance Positions

Calendar Year	Graduates Employed who are Self- Employed or Working Freelance	Total Graduate Employed in the Field
2021	0	0
2022	0	2



Institutional Employment

Calendar	Graduates Employed in the Field who are	Total Graduates
Year	Employed by the Institution, an Employer	Employed in the
	Owned by the Institution, or an Employer	Field
	who Shares Ownership with the Institution.	
2021	0	0
2022	0	2

Student's Initials:	Date:			
Initial only after you have b	nad sufficient ti	me to read and	d understand the	information.

License Examination Passage Rates

Includes data for the two calendar years prior to reporting. This program does not have a license examination.

Calendar Year	Number of Graduates in Calendar Year	Number of Graduates Taking Exam	Number Who Passed First Available Exam	Number Who Failed First Available Exam	Passage Rate
2021	NA	NA	NA	NA	NA
2022	NA	NA	NA	NA	NA

Licensure examination passage data is not available from the state agency administering the examination. We are unable to collect data from 0 graduates.

Student's Initials:	Date:
Initial only after you have had s	ufficient time to read and understand the information.

Page **3** of **9**



Salary and Wage Information

Includes data for the two calendar years prior to reporting.

Annual salary and wages reported for graduates employed in the field.

Calend ar Year	Graduates Available for Employme nt	Graduat es Employe d in Field	\$20,00 1 - \$25,00 0	\$40,00 1 - \$45,00 0	\$45,00 1 - \$50,00 0	\$50,00 1 - \$55,00 0	No Salary Reporte d
2021	1	0	0	0	0	0	0
2022	4	2	2	0	0	0	0

A list of sources used to substantiate salary disclosures is available from the school. Please see the Director of Career Services.

Student's Initials:	Date:
Initial only after you have had so	ufficient time to read and understand the information.

Cost of Educational Program

Total charges for the program for students completing on-time in 2022: \$33,471.50. Total charges may be higher for students that do not complete on-time.

Total charges for the program for students completing on-time in 2021: \$31,185.50. Total charges may be higher for students that do not complete on-time.

Initial only after you ha	ve had sufficient time to	o read and under	stand the information
Student's Initials:	Date:		



Federal Student Loan Debt

Calendar	Most recent	The	The average	The
Year(s)	three-year	percentage of	amount of	percentage of
	cohort default	enrolled	federal student	graduates in
	rate, as	students in	loan debt of	2021/2022
	reported by the	2021/2022	2021/2022	who took out
	United State	receiving	graduates who	federal
	Department of	federal	took out	student loans
	Education ¹	student loans	federal student	to pay for this
		to pay for this	loans at this	program.
		program.	institution.	
2021	0.70%	68%	\$17,636	22%
2022	0.00%	64%	\$16,706	86%

¹The percentage of students who defaulted on their federal student loans is called the Cohort Default Rate (CDR). It shows the percentage of this school's students who were more than 270 days (9 months) behind on their federal student loans within three years of when the first n.

Initial only after v	you have had sufficien	t time to read and unde	rstand the information.
Student's Initials:	Date: _		
payment was due.	This is the most recent	CDR reported by the U.S	S. Department of Education





This fact sheet is filed with the Bureau for Private Postsecondary Education. Regardless of any information you may have relating to completion rates, placement rates, starting salaries, or license exam passage rates, this fact sheet contains the information as calculated pursuant to state law.

Any questions a student may have regarding this fact sheet that have not been satisfactorily answered by the institution may be directed to the Bureau for Private Postsecondary Education at 1747 N. Market Blvd, Suite 225, Sacramento, CA 95834, www.bppe.ca.gov, toll-free telephone number (888)370-7589 or by fax (916)263-1897.

Student Name – Print	
Student Signature	Date
School Official	Date



Definitions

- "Number of Students who Began the Program" means the number of students who began a program who were scheduled to complete the program within 100% of the published program length within the reporting calendar year and excludes all students who cancelled during the cancellation period.
- "Students Available for Graduation" is the number of students who began the program minus the number of students who have died, been incarcerated, or been called to active military duty.
- "Number of On-time Graduates" is the number of students who completed the program within 100% of the published program length within the reporting calendar year.
- "On-time Completion Rate" is the number of on-time graduates divided by the number of students available for graduation.
- "150% Graduates" is the number of students who completed the program within 150% of the program length (includes on-time graduates).
- "150% Completion Rate" is the number of students who completed the program in the reported calendar year within 150% of the published program length, including on-time graduates, divided by the number of students available for graduation.
- "Graduates Available for Employment" means the number of graduates minus the number of graduates unavailable for employment.
- "Graduates Unavailable for Employment" means the graduates who, after graduation,
 die, become incarcerated, are called to active military duty, are international students that
 leave the United States or do not have a visa allowing employment in the United States,
 or continuing their education in an accredited or bureau-approved postsecondary
 institution.
- "Graduates Employed in the Field" means graduates who beginning within six months after a student completes the applicable educational program are gainfully employed, whose employment has been reported, and for whom the institution has documented verification of employment. For occupations for which the state requires passing an examination available after a student completes an applicable educational program.
- "Placement Rate Employed in the Field" is calculated by dividing the number of graduates gainfully employed in the filed by the number of graduates available for employment.
- "Number of Graduates Taking Exam" is the number of graduates who took the first available exam in the reported calendar year.
- "First Available Exam Date" is the date for the first available exam after a student completed a program.
- "Passage Rate" is calculated by dividing the number of graduates who passed the exam by the number of graduates who took the reported licensing exam.



Platt College 1400 South Douglass Rd Suite 150, Anaheim CA 92806 714-333-9606 • www.plattcollege.edu

- "Number Who Passed First Available Exam" is the number of graduates who took and passed the first available licensing exam after completing the program.
- "No Salary Information Reported" is the number of graduates for whom, after making reasonable attempts, the school was not able to obtain salary information.



Student's Right To Cancel

1. You may cancel your contract for school, without any penalty or obligation up to and including the seventh calendar day following your first class session as described in the Notice of Cancellation form that will be given to you at the first class you attend.

Read the Notice of Cancellation form for an explanation of your cancellation rights and responsibilities. If you have lost your Notice of Cancellation form, ask the school for a sample copy.

- 2. After the end of the cancellation period, you also have the right to stop school at any time, and you have the right to receive a refund for the part of the course not taken. Your refund rights are described in the contract. If you have lost your contract, ask the school for a description of the refund policy
- 3. If the school closes before you graduate, you may be entitled to a refund. Contact the Bureau for Private Postsecondary Education at the address and telephone number printed below for information.
- 4. If you have any complaints, questions, or problems which you cannot work out with the school, write or call:

Bureau for Private Postsecondary Education PO Box 980818 Sacramento, CA 95798-0818 (916) 574-7774

Student's Initials:	·	Date:				
Initial only after y	you have had suf	ficient time to	read and u	understand	the inforn	nation



SCHOOL PERFORMANCE FACT SHEET CALENDAR YEARS 2021/2022

Criminal Justice Hybrid, AA – 15 months

On-Time Completion Rates (Graduation Rates)

Includes data for the two calendar years prior to reporting.

Calendar Year	Number of Students Who Began the Program	Students Available for Graduation	Number of On-Time Graduates	On-Time Completion Rate
2021	*	*	*	*
2022	*	*	*	*

Student's Initials:	Date:
---------------------	-------

Initial only after you have had sufficient time to read and understand the information.

Job Placement Rates

Includes data for the two calendar years prior to reporting.

Calendar Year	Number of Students Who Began Program	Number of Graduates	Graduates Available for Employment	Graduates Employed in the Field	Placement Rate % Employed in the Field
2021	*	*	*	*	*
2022	*	*	*	*	*

You may obtain from the institution a list of the employment positions determined to be in the field for which a student received education and training by contacting the Director of Career Services.



Gainfully Employed Categories

Includes data for the two calendar years prior to reporting.

Part-Time vs. Full-Time Employment

Calendar Year	Graduates Employed in the Field 20-29 Hours per Week	Graduates Employed in the Field at Least 30 Hours per Week	Total Graduates Employed in the Field
2021	*	*	*
2022	*	*	*

Student's Initials:	Date:
Initial only after you have had s	ufficient time to read and understand the information.

Single Position vs. Concurrent Aggregated Position

Calendar Year	Graduates Employed in the Field in a Single Position	Graduates Employed in the Field in Concurrent Aggregated Positions	Total Graduates Employed in the Field
2021	*	*	*
2022	*	*	*

Self-Employed / Freelance Positions

Calendar Year	Graduates Employed who are Self- Employed or Working Freelance	Total Graduate Employed in the Field
2021	*	*
2022	*	*



Institutional Employment

Calendar Year	Graduates Employed in the Field who are Employed by the Institution, an Employer Owned by the Institution, or an Employer who Shares Ownership with the Institution.	Total Graduates Employed in the Field
2021	*	*
2022	*	*

Student's Initials:	Date:
Initial only after you have had	sufficient time to read and understand the information

License Examination Passage Rates

Includes data for the two calendar years prior to reporting. This program does not have a license examination.

Calendar	Number of	Number of	Number	Number	Passage
Year	Graduates in Colordar	Graduates	Who	Who Failed	Rate
	in Calendar Year	Taking Exam	Passed First	First Available	
	rear	Exam			
			Available	Exam	
			Exam		
2021	NA	NA	NA	NA	NA
2022	NA	NA	NA	NA	NA

Licensure examination passage data is not available from the state agency administering the examination. We are unable to collect data from 0 graduates.

Student's Initials: Date:	Initial only after you have had so	ufficient time to read and understand the information.
	Student's Initials:	Date:



Salary and Wage Information

Includes data for the two calendar years prior to reporting.

Annual salary and wages reported for graduates employed in the field.

Calend ar Year	Graduates Available for Employme nt	Graduat es Employe d in Field	\$35,00 1 - \$40,00 0	\$40,00 1 - \$45,00 0	\$45,00 1 - \$50,00 0	\$50,00 1 - \$55,00 0	No Salary Reporte d
2021	*	*	*	*	*	*	*
2022	*	*	*	*	*	*	*

A list of sources used to substantiate salary disclosures is available from the school. Please see the Director of Career Services.

Student's Initials: ______ Date: ______

Initial only after you have had sufficient time to read and understand the information.

Cost of Educational Program

Total charges for the program for students completing on-time in 2022: \$33,471.50. Total charges may be higher for students that do not complete on-time.

Total charges for the program for students completing on-time in 2021: \$31,185.50. Total charges may be higher for students that do not complete on-time.

Initial only after yo	ou have had sufficient time to	read and unde	rstand the information.
Student's Initials: _	Date:		
		•	



Federal Student Loan Debt

Calendar	Most recent	The	The average	The
Year(s)	three-year	percentage of	amount of	percentage of
	cohort default	enrolled	federal student	graduates in
	rate, as	students in	loan debt of	2021/2022
	reported by the	2021/2022	2021/2022	who took out
	United State	receiving	graduates who	federal
	Department of	federal	took out	student loans
	Education ¹	student loans	federal student	to pay for this
		to pay for this	loans at this	program.
		program.	institution.	
2021	0.70%	*	\$17,636	*
2022	0.00%	*	\$16,706	*

¹The percentage of students who defaulted on their federal student loans is called the Cohort Default Rate (CDR). It shows the percentage of this school's students who were more than 270 days (9 months) behind on their federal student loans within three years of when the first payment was due. This is the most recent CDR reported by the U.S. Department of Education.

Student's Initials: Dat	e:
-------------------------	----

Initial only after you have had sufficient time to read and understand the information.





This fact sheet is filed with the Bureau for Private Postsecondary Education. Regardless of any information you may have relating to completion rates, placement rates, starting salaries, or license exam passage rates, this fact sheet contains the information as calculated pursuant to state law.

Any questions a student may have regarding this fact sheet that have not been satisfactorily answered by the institution may be directed to the Bureau for Private Postsecondary Education at 1747 N. Market Blvd, Suite 225, Sacramento, CA 95834, www.bppe.ca.gov, toll-free telephone number (888)370-7589 or by fax (916)263-1897.

Student Name – Print	
Student Signature	Date
School Official	Date

*This program is new. Therefore, the number of students who graduate, the number of students who are placed, or the starting salary you can earn after finishing the educational program are unknown at this time. Information regarding general salary and placement statistics may be available for government sources or from the institution, but is not equivalent to actual performance data. This program was approved by the Bureau on 3/24/2021. As of 12/1/2024, two full years of data for this program will be available.



Definitions

- "Number of Students who Began the Program" means the number of students who began a program who were scheduled to complete the program within 100% of the published program length within the reporting calendar year and excludes all students who cancelled during the cancellation period.
- "Students Available for Graduation" is the number of students who began the program minus the number of students who have died, been incarcerated, or been called to active military duty.
- "Number of On-time Graduates" is the number of students who completed the program within 100% of the published program length within the reporting calendar year.
- "On-time Completion Rate" is the number of on-time graduates divided by the number of students available for graduation.
- "150% Graduates" is the number of students who completed the program within 150% of the program length (includes on-time graduates).
- "150% Completion Rate" is the number of students who completed the program in the reported calendar year within 150% of the published program length, including on-time graduates, divided by the number of students available for graduation.
- "Graduates Available for Employment" means the number of graduates minus the number of graduates unavailable for employment.
- "Graduates Unavailable for Employment" means the graduates who, after graduation,
 die, become incarcerated, are called to active military duty, are international students that
 leave the United States or do not have a visa allowing employment in the United States,
 or continuing their education in an accredited or bureau-approved postsecondary
 institution.
- "Graduates Employed in the Field" means graduates who beginning within six months after a student completes the applicable educational program are gainfully employed, whose employment has been reported, and for whom the institution has documented verification of employment. For occupations for which the state requires passing an examination available after a student completes an applicable educational program.
- "Placement Rate Employed in the Field" is calculated by dividing the number of graduates gainfully employed in the filed by the number of graduates available for employment.
- "Number of Graduates Taking Exam" is the number of graduates who took the first available exam in the reported calendar year.
- "First Available Exam Date" is the date for the first available exam after a student completed a program.





- "Passage Rate" is calculated by dividing the number of graduates who passed the exam by the number of graduates who took the reported licensing exam.
- "Number Who Passed First Available Exam" is the number of graduates who took and passed the first available licensing exam after completing the program.
- "No Salary Information Reported" is the number of graduates for whom, after making reasonable attempts, the school was not able to obtain salary information.



Student's Right To Cancel

1. You may cancel your contract for school, without any penalty or obligation up to and including the seventh calendar day following your first class session as described in the Notice of Cancellation form that will be given to you at the first class you attend.

Read the Notice of Cancellation form for an explanation of your cancellation rights and responsibilities. If you have lost your Notice of Cancellation form, ask the school for a sample copy.

- 2. After the end of the cancellation period, you also have the right to stop school at any time, and you have the right to receive a refund for the part of the course not taken. Your refund rights are described in the contract. If you have lost your contract, ask the school for a description of the refund policy
- 3. If the school closes before you graduate, you may be entitled to a refund. Contact the Bureau for Private Postsecondary Education at the address and telephone number printed below for information.
- 4. If you have any complaints, questions, or problems which you cannot work out with the school, write or call:

Bureau for Private Postsecondary Education PO Box 980818 Sacramento, CA 95798-0818 (916) 574-7774

Student's Initials:	Date:	_
Initial only after you ha	eve had sufficient time to read a	nd understand the information



SCHOOL PERFORMANCE FACT SHEET CALENDAR YEARS 2021 & 2022

Diagnostic Medical Sonography, AS – 18 Months

On-Time Completion Rates (Graduation Rates)

Includes data for the two calendar years prior to reporting.

Calendar Year	Number of Students Who Began the Program	Students Available for Graduation	Number of On-Time Graduates	On-Time Completion Rate
2021	121	121	35	29%
2022	84	84	60	71%

Student's Initials:	Date:

Initial only after you have had sufficient time to read and understand the information.

Students Completing Within 150% of the Published Program Length

Calendar Year	Number of Students Who Began the Program	Students Available for Graduation	150% Graduates	150% Completion Rate
2019	91	91	80	88%
2020	62	62	51	82%
2021	121	121	87	72%
2022	84	84	65	77%

Student's Initials:	Date:	



Job Placement Rates

Includes data for the two calendar years prior to reporting.

Calendar Year	Number of Students Who Began Program	Number of Graduates	Graduates Available for Employment	Graduates Employed in the Field	Placement Rate % Employed in the Field
2021	121	87	62	33	53%
2022	84	65	62	34	55%

You may obtain from the institution a list of the employment positions determined to be in the field for which a student received education and training by contacting the Director of Career Services.

Gainfully Employed Categories

Includes data for the two calendar years prior to reporting.

Part-Time vs. Full-Time Employment

Calendar	Graduates	Graduates Employed	Total Graduates
Year	Employed in the Field 20-29 Hours per Week	in the Field at Least 30 Hours per Week	Employed in the Field
2021	18	14	33
2022	21	13	34

Student's Initials:		Date:			
Initial only after	you have had s	ufficient time to re	ead and underst	tand the infor	mation.



Single Position vs. Concurrent Aggregated Position

Calendar Year	Graduates Employed in the Field in a Single Position	Graduates Employed in the Field in Concurrent Aggregated Positions	Total Graduates Employed in the Field
2021	32	0	33
2022	34	0	34

Self-Employed / Freelance Positions

Calendar Year	Graduates Employed who are Self- Employed or Working Freelance	Total Graduate Employed in the Field
2021	0	33
2022	0	34

Institutional Employment

Calendar Year	Graduates Employed in the Field who are Employed by the Institution, an Employer Owned by the Institution, or an Employer who Shares Ownership with the Institution.	Total Graduates Employed in the Field
2021	0	33
2022	0	34

Student's Initials:	Date:
Student 8 miliais.	Daic.



License Examination Passage Rates

Includes data for the two calendar years prior to reporting. This program does not have a license examination.

Calendar Year	Number of Graduates in Calendar Year	Number of Graduates Taking Exam	Number Who Passed First Available Exam	Number Who Failed First Available Exam	Passage Rate
2021	NA	NA	NA	NA	NA
2022	NA	NA	NA	NA	NA

Licensure examination passage data is not available from the state agency administering the examination. We are unable to collect data from 0 graduates.

Student's Initials:	Date:
Initial only after you have ha	d sufficient time to read and understand the information.



Salary and Wage Information

Includes data for the two calendar years prior to reporting.

Annual salary and wages reported for graduates employed in the field.

C al en da r Ye ar	Gr adu ates Av aila ble for Em	Gr ad ua tes E m plo ye	\$ 1 5, 0 1 - \$	\$ 2 0, 0 1 - \$	\$ 2 5, 0 1 - \$	\$ 3 0, 0 1 - \$	\$ 3 5, 0 1 - \$	\$ 4 0, 0 0 1 - \$	\$ 4 5, 0 1 - \$	\$ 5 0, 0 1 - \$ 5	\$ 5 5 0 0 1 - \$ 6	\$ 6 0, 0 1 - \$ 6	\$ 7 0, 0 0 1 - \$ 7	\$ 8 0, 0 0 1 - \$ 8	\$ 8 5, 0 1 - \$ 9	\$1 00 ,0 01 - \$1 05 ,0	N o Sa la ry Re po rt
	plo ym ent	d in Fie ld	2 0, 0 0 0	2 5, 0 0	3 0, 0 0 0	3 5, 0 0	4 0, 0 0 0	4 5, 0 0	5 0, 0 0 0	5, 0 0 0	0, 0 0 0	5, 0 0 0	5, 0 0 0	5, 0 0 0	0, 0 0 0		ed
20 21	62	33	4	4	3	0	4	1	1	3	3	1	3	0	0	1	5
20 22	62	34	4	6	6	4	2	2	2	2	3	1	0	1	1	0	0

A list of sources used to substantiate salary disclosures is available from the school. Please see the Director of Career Services.

Student's Initials:	Date:
Initial only after you have had s	ufficient time to read and understand the information.



Cost of Educational Program

Total charges for the program for students completing on-time in 2022: \$42,037. Total charges may be higher for students that do not complete on-time.

Total charges for the program for students completing on-time in 2021: \$35,763. Total charges may be higher for students that do not complete on-time.

Student's Initials:	
Initial only after you have had	sufficient time to read and understand the information.

Federal Student Loan Debt

Calendar	Most recent	The	The average	The
Year(s)	three-year	percentage of	amount of	percentage of
	cohort default	enrolled	federal student	graduates in
	rate, as	students in	loan debt of	2021/2022
	reported by the	2021/2022	2021/2022	who took out
	United State	receiving	graduates who	federal
	Department of	federal	took out	student loans
	Education ¹	student loans	federal student	to pay for this
		to pay for this	loans at this	program.
		program.	institution.	
2021	0.70%	80%	\$17,636	53%
2022	0.00%	75%	\$16,706	89%

¹The percentage of students who defaulted on their federal student loans is called the Cohort Default Rate (CDR). It shows the percentage of this school's students who were more than 270 days (9 months) behind on their federal student loans within three years of when the first payment was due. This is the most recent CDR reported by the U.S. Department of Education.

Student's Initials:	Date:
---------------------	-------



Initial only after you have had sufficient time to read and understand the information.

This fact sheet is filed with the Bureau for Private Postsecondary Education. Regardless of any information you may have relating to completion rates, placement rates, starting salaries, or license exam passage rates, this fact sheet contains the information as calculated pursuant to state law.

Any questions a student may have regarding this fact sheet that have not been satisfactorily answered by the institution may be directed to the Bureau for Private Postsecondary Education at 1747 N. Market Blvd, Suite 225, Sacramento, CA 95833, www.bppe.ca.gov, toll-free telephone number (888)370-7589 or by fax (916)263-1897.

Student Name – Print	-
Student Signature	Date
School Official	- Date



Definitions

- "Number of Students who Began the Program" means the number of students who began a program who were scheduled to complete the program within 100% of the published program length within the reporting calendar year and excludes all students who cancelled during the cancellation period.
- "Students Available for Graduation" is the number of students who began the program minus the number of students who have died, been incarcerated, or been called to active military duty.
- "Number of On-time Graduates" is the number of students who completed the program within 100% of the published program length within the reporting calendar year.
- "On-time Completion Rate" is the number of on-time graduates divided by the number of students available for graduation.
- "150% Graduates" is the number of students who completed the program within 150% of the program length (includes on-time graduates).
- "150% Completion Rate" is the number of students who completed the program in the reported calendar year within 150% of the published program length, including on-time graduates, divided by the number of students available for graduation.
- "Graduates Available for Employment" means the number of graduates minus the number of graduates unavailable for employment.
- "Graduates Unavailable for Employment" means the graduates who, after graduation,
 die, become incarcerated, are called to active military duty, are international students that
 leave the United States or do not have a visa allowing employment in the United States,
 or continuing their education in an accredited or bureau-approved postsecondary
 institution.
- "Graduates Employed in the Field" means graduates who beginning within six months after a student completes the applicable educational program are gainfully employed, whose employment has been reported, and for whom the institution has documented verification of employment. For occupations for which the state requires passing an examination available after a student completes an applicable educational program.



- "Placement Rate Employed in the Field" is calculated by dividing the number of graduates gainfully employed in the filed by the number of graduates available for employment.
- "Number of Graduates Taking Exam" is the number of graduates who took the first available exam in the reported calendar year.
- "First Available Exam Date" is the date for the first available exam after a student completed a program.
- "Passage Rate" is calculated by dividing the number of graduates who passed the exam by the number of graduates who took the reported licensing exam.
- "Number Who Passed First Available Exam" is the number of graduates who took and passed the first available licensing exam after completing the program.
- "No Salary Information Reported" is the number of graduates for whom, after making reasonable attempts, the school was not able to obtain salary information.



Student's Right To Cancel

- 1. You may cancel your contract for school, without any penalty or obligation up to and including the seventh calendar day following your first class session as described in the Notice of Cancellation form that will be given to you at the first class you attend.
 - Read the Notice of Cancellation form for an explanation of your cancellation rights and responsibilities. If you have lost your Notice of Cancellation form, ask the school for a sample copy.
- 2. After the end of the cancellation period, you also have the right to stop school at any time, and you have the right to receive a refund for the part of the course not taken. Your refund rights are described in the contract. If you have lost your contract, ask the school for a description of the refund policy
- 3. If the school closes before you graduate, you may be entitled to a refund. Contact the Bureau for Private Postsecondary Education at the address and telephone number printed below for information.
- 4. If you have any complaints, questions, or problems which you cannot work out with the school, write or call:

Bureau for Private Postsecondary Education PO Box 980818 Sacramento, CA 95798-0818 (916) 574-7774

Student's Initials:	Date:	

Page **10** of **11**





SCHOOL PERFORMANCE FACT SHEET CALENDAR YEARS 2021 & 2022

Information Technology, AS – 15 Months

On-Time Completion Rates (Graduation Rates)

Includes data for the two calendar years prior to reporting.

Calendar Year	Number of Students Who Began the Program	Students Available for Graduation	Number of On-Time Graduates	On-Time Completion Rate
2021	24	24	8	33%
2022	30	30	12	40%

Student's Initials:	Date:

Initial only after you have had sufficient time to read and understand the information.

Students Completing Within 150% of the Published Program Length

Calendar Year	Number of Students Who Began the Program	Students Available for Graduation	150% Graduates	150% Completion Rate
2019	19	19	13	68%
2020	24	23	20	87%
2021	24	24	9	38%
2022	30	30	14	47%

Student's Initials:	Date:	



Job Placement Rates

Includes data for the two calendar years prior to reporting.

Calendar Year	Number of Students Who Began Program	Number of Graduates	Graduates Available for Employment	Graduates Employed in the Field	Placement Rate % Employed in the Field
2021	24	9	9	7	78%
2022	30	14	15	11	73%

You may obtain from the institution a list of the employment positions determined to be in the field for which a student received education and training by contacting the Director of Career Services.

Gainfully Employed Categories

Includes data for the two calendar years prior to reporting.

Part-Time vs. Full-Time Employment

Calendar	Graduates	Graduates Employed	Total Graduates
Year	Employed in the Field 20-29 Hours per Week	in the Field at Least 30 Hours per Week	Employed in the Field
2021	2	5	7
2022	1	10	11

Student's Initials:	Date:
Initial only after you have had	sufficient time to read and understand the information



Single Position vs. Concurrent Aggregated Position

Calendar Year	Graduates Employed in the Field in a Single Position	Graduates Employed in the Field in Concurrent Aggregated Positions	Total Graduates Employed in the Field
2021	7	0	7

Self-Employed / Freelance Positions

Calendar	Graduates Employed who are Self-	Total Graduate
Year	Employed or Working Freelance	Employed in the Field
2021	1	7
2022	0	11

Institutional Employment

Calendar	Graduates Employed in the Field who are	Total Graduates
Year	Employed by the Institution, an Employer	Employed in the
	Owned by the Institution, or an Employer	Field
	who Shares Ownership with the Institution.	
2021	0	7
2022	0	11

Student's Initials:	Date:		



License Examination Passage Rates

Includes data for the two calendar years prior to reporting. This program does not have a license examination.

Calendar Year	Number of Graduates in Calendar Year	Number of Graduates Taking Exam	Number Who Passed First Available Exam	Number Who Failed First Available Exam	Passage Rate
2021	NA	NA	NA	NA	NA
2022	NA	NA	NA	NA	NA

Licensure examination passage data is not available from the state agency administering the examination. We are unable to collect data from 0 graduates.

Student's Initials:	Date:
Initial only after you have had so	ufficient time to read and understand the information.



Salary and Wage Information

Includes data for the two calendar years prior to reporting.

Annual salary and wages reported for graduates employed in the field.

Cale	Gradu	Grad	\$15,	\$20 ,	\$35,	\$40,	\$45,	\$55,	\$70,	\$75,	No
ndar	ates	uates	001	001	001	001	001	001	001	001	Sala
Year	Availa	Empl	-	-	-	-	-	-	-	-	ry
	ble for	oyed	\$20 ,	\$25 ,	\$40 ,	\$45,	\$50 ,	\$60 ,	\$75 ,	\$80,	Rep
	Emplo	in	000	000	000	000	000	000	000	000	orte
	yment	Field									d
2021	9	7	1	0	0	0	1	1	1	1	2
2022	15	11	0	1	2	5	3	0	0	0	0

A list of sources used to substantiate salary disclosures is available from the school. Please see the Director of Career Services.

Student's Initials: Initial only after you have had s	Date:ufficient time to read and understand the	e information.
<u>Co</u>	st of Educational Program	
Total charges for the program for charges may be higher for students	students completing on-time in 2022: \$36,7 s that do not complete on-time.	715.50. Total
Total charges for the program for may be higher for students that do	students completing on-time in 2021: \$35,9 not complete on-time.	923. Total charges
Student's Initials:	Date:	
Initial only after you have had s	ufficient time to read and understand the	e information.



Federal Student Loan Debt

Calendar	Most recent	The	The average	The
Year(s)	three-year	percentage of	amount of	percentage of
	cohort default	enrolled	federal student	graduates in
	rate, as	students in	loan debt of	2021/2022
	reported by the	2021/2022	2021/2022	who took out
	United State	receiving	graduates who	federal
	Department of	federal	took out	student loans
	Education ¹	student loans	federal student	to pay for this
		to pay for this	loans at this	program.
		program.	institution.	
2021	0.70%	61%	\$17,636	19%
2022	0.00%	72%	\$16,706	88%

¹The percentage of students who defaulted on their federal student loans is called the Cohort Default Rate (CDR). It shows the percentage of this school's students who were more than 270 days (9 months) behind on their federal student loans within three years of when the first payment was due. This is the most recent CDR reported by the U.S. Department of Education.

Student's Initials:	 Date:	

Platt College 1400 South Douglass Rd Suite 150, Anaheim CA 92806 714-333-9606 • www.plattcollege.edu

This fact sheet is filed with the Bureau for Private Postsecondary Education. Regardless of any information you may have relating to completion rates, placement rates, starting salaries, or license exam passage rates, this fact sheet contains the information as calculated pursuant to state law.

Any questions a student may have regarding this fact sheet that have not been satisfactorily answered by the institution may be directed to the Bureau for Private Postsecondary Education at 1747 N. Market Blvd, Suite 225, Sacramento, CA 95834, www.bppe.ca.gov, toll-free telephone number (888)370-7589 or by fax (916)263-1897.

Student Name – Print	
Student Signature	Date
School Official	 Date

Definitions

• "Number of Students who Began the Program" means the number of students who began a program who were scheduled to complete the program within 100% of the published

Page **7** of **10**



program length within the reporting calendar year and excludes all students who cancelled during the cancellation period.

- "Students Available for Graduation" is the number of students who began the program minus the number of students who have died, been incarcerated, or been called to active military duty.
- "Number of On-time Graduates" is the number of students who completed the program within 100% of the published program length within the reporting calendar year.
- "On-time Completion Rate" is the number of on-time graduates divided by the number of students available for graduation.
- "150% Graduates" is the number of students who completed the program within 150% of the program length (includes on-time graduates).
- "150% Completion Rate" is the number of students who completed the program in the reported calendar year within 150% of the published program length, including on-time graduates, divided by the number of students available for graduation.
- "Graduates Available for Employment" means the number of graduates minus the number of graduates unavailable for employment.
- "Graduates Unavailable for Employment" means the graduates who, after graduation,
 die, become incarcerated, are called to active military duty, are international students that
 leave the United States or do not have a visa allowing employment in the United States,
 or continuing their education in an accredited or bureau-approved postsecondary
 institution.
- "Graduates Employed in the Field" means graduates who beginning within six months after a student completes the applicable educational program are gainfully employed, whose employment has been reported, and for whom the institution has documented verification of employment. For occupations for which the state requires passing an examination available after a student completes an applicable educational program.
- "Placement Rate Employed in the Field" is calculated by dividing the number of graduates gainfully employed in the filed by the number of graduates available for employment.
- "Number of Graduates Taking Exam" is the number of graduates who took the first available exam in the reported calendar year.
- "First Available Exam Date" is the date for the first available exam after a student completed a program.
- "Passage Rate" is calculated by dividing the number of graduates who passed the exam by the number of graduates who took the reported licensing exam.
- "Number Who Passed First Available Exam" is the number of graduates who took and passed the first available licensing exam after completing the program.

Platt College 1400 South Douglass Rd Suite 150, Anaheim CA 92806 714-333-9606 • www.plattcollege.edu

• "No Salary Information Reported" is the number of graduates for whom, after making reasonable attempts, the school was not able to obtain salary information.



Student's Right To Cancel

1. You may cancel your contract for school, without any penalty or obligation up to and including the seventh calendar day following your first class session as described in the Notice of Cancellation form that will be given to you at the first class you attend.

Read the Notice of Cancellation form for an explanation of your cancellation rights and responsibilities. If you have lost your Notice of Cancellation form, ask the school for a sample copy.

- 2. After the end of the cancellation period, you also have the right to stop school at any time, and you have the right to receive a refund for the part of the course not taken. Your refund rights are described in the contract. If you have lost your contract, ask the school for a description of the refund policy
- 3. If the school closes before you graduate, you may be entitled to a refund. Contact the Bureau for Private Postsecondary Education at the address and telephone number printed below for information.
- 4. If you have any complaints, questions, or problems which you cannot work out with the school, write or call:

Bureau for Private Postsecondary Education PO Box 980818 Sacramento, CA 95798-0818 (916) 574-7774

Student's Initials:	Date:	
Initial only after you have	e had sufficient time to r	read and understand the information



SCHOOL PERFORMANCE FACT SHEET CALENDAR YEARS 2021 & 2022

Medical Assisting, AS – 15 Months

On-Time Completion Rates (Graduation Rates)

Includes data for the two calendar years prior to reporting.

Calendar Year	Number of Students Who Began the Program	Students Available for Graduation	Number of On-Time Graduates	On-Time Completion Rate
2021	49	49	17	35%
2022	47	47	19	40%

Initial only after you have had sufficient time to read and understand the information.

Students Completing Within 150% of the Published Program Length

Calendar Year	Number of Students Who Began the Program	Students Available for Graduation	150% Graduates	150% Completion Rate
2019	12	12	6	50%
2020	34	34	25	74%
2021	49	49	22	45%
2022	47	47	29	62%



Job Placement Rates

Includes data for the two calendar years prior to reporting.

Calendar Year	Number of Students Who Began Program	Number of Graduates	Graduates Available for Employment	Graduates Employed in the Field	Placement Rate % Employed in the Field
2021	49	22	18	11	61%
2022	47	29	29	16	55%

You may obtain from the institution a list of the employment positions determined to be in the field for which a student received education and training by contacting the Director of Career Services.

Gainfully Employed Categories

Includes data for the two calendar years prior to reporting.

Part-Time vs. Full-Time Employment

Calendar	Graduates	Graduates Employed	Total Graduates
Year	Employed in the Field 20-29 Hours per Week	in the Field at Least 30 Hours per Week	Employed in the Field
2021	2	9	11
2022	1	15	16

Student's Initials:	Date:
Initial only after you have had s	ufficient time to read and understand the information.



Single Position vs. Concurrent Aggregated Position

Calendar Year	Graduates Employed in the Field in a Single Position	Graduates Employed in the Field in Concurrent Aggregated Positions	Total Graduates Employed in the Field
2021	11	0	11
2022	16		1.6

Self-Employed / Freelance Positions

Calendar Year	Graduates Employed who are Self- Employed or Working Freelance	Total Graduates Employed in the Field
2021	0	11
2022	0	16

Institutional Employment

Calendar	Graduates Employed in the Field who are	Total Graduates
Year	Employed by the Institution, an Employer	Employed in the
	Owned by the Institution, or an Employer	Field
	who Shares Ownership with the Institution.	
2021	0	11
2022	0	16

Student's linuals. Date.	ident's Initials:	Date:	
--------------------------	-------------------	-------	--



License Examination Passage Rates

Includes data for the two calendar years prior to reporting. This program does not have a license examination.

Calendar Year	Number of Graduates in Calendar Year	Number of Graduates Taking Exam	Number Who Passed First Available Exam	Number Who Failed First Available Exam	Passage Rate
2021	NA	NA	NA	NA	NA
2022	NA	NA	NA	NA	NA

Licensure examination passage data is not available from the state agency administering the examination. We are unable to collect data from 0 graduates.

Student's Initials:		Date:				
Initial only after v	ou have had s	ufficient ti	me to read	and underst	and the info	rmation.



Salary and Wage Information

Includes data for the two calendar years prior to reporting.

Annual salary and wages reported for graduates employed in the field.

Calen	Graduat	Gradu	\$15,	\$20 ,	\$25,	\$30,	\$35,	\$40,	No
dar	es	ates	001 -	001 -	001 -	001 -	001 -	001 -	Salar
Year	Availabl	Emplo	\$20 ,	\$25 ,	\$30,	\$35,	\$40 ,	\$45 ,	y
	e for	yed in	000	000	000	000	000	000	Repor
	Employ	Field							ted
	ment								
2021	18	11	0	1	1	5	3	1	0
2022	29	16	1	0	0	3	9	3	0

A list of sources used to substantiate salary disclosures is available from the school. Please see

the Director of Career Services.	
Student's Initials:	Date:
Initial only after you have had su	ufficient time to read and understand the information.
Cos	st of Educational Program
Total charges for the program for smay be higher for students that do	students completing on-time in 2022: \$29,998. Total charges not complete on-time.
Total charges for the program for scharges may be higher for students	students completing on-time in 2021: \$28,594.50. Total s that do not complete on-time.
Student's Initials:	Date:
Initial only after you have had su	ufficient time to read and understand the information.



Student's Initials:

Federal Student Loan Debt

Calendar	Most recent	The	The average	The
Year(s)	three-year	percentage of	amount of	percentage of
	cohort default	enrolled	federal student	graduates in
	rate, as	students in	loan debt of	2021/2022
	reported by the	2021/2022	2021/2022	who took out
	United State	receiving	graduates who	federal
	Department of	federal	took out	student loans
	Education ¹	student loans	federal student	to pay for this
		to pay for this	loans at this	program.
		program.	institution.	
2021	0.70%	81%	\$17,636	39%
2022	0.00%	77%	\$16,706	97%

¹The percentage of students who defaulted on their federal student loans is called the Cohort Default Rate (CDR). It shows the percentage of this school's students who were more than 270 days (9 months) behind on their federal student loans within three years of when the first payment was due. This is the most recent CDR reported by the U.S. Department of Education.

Initial only after	you have had sufficien	nt time to read and u	ınderstand the infoı	rmation.

Date:





This fact sheet is filed with the Bureau for Private Postsecondary Education. Regardless of any information you may have relating to completion rates, placement rates, starting salaries, or license exam passage rates, this fact sheet contains the information as calculated pursuant to state law.

Any questions a student may have regarding this fact sheet that have not been satisfactorily answered by the institution may be directed to the Bureau for Private Postsecondary Education at 1747 N. Market Blvd, Suite 225, Sacramento, CA 95834, www.bppe.ca.gov, toll-free telephone number (888)370-7589 or by fax (916)263-1897.

Student Name – Print	-
Student Signature	Date
School Official	- Date



Definitions

- "Number of Students who Began the Program" means the number of students who began a program who were scheduled to complete the program within 100% of the published program length within the reporting calendar year and excludes all students who cancelled during the cancellation period.
- "Students Available for Graduation" is the number of students who began the program minus the number of students who have died, been incarcerated, or been called to active military duty.
- "Number of On-time Graduates" is the number of students who completed the program within 100% of the published program length within the reporting calendar year.
- "On-time Completion Rate" is the number of on-time graduates divided by the number of students available for graduation.
- "150% Graduates" is the number of students who completed the program within 150% of the program length (includes on-time graduates).
- "150% Completion Rate" is the number of students who completed the program in the reported calendar year within 150% of the published program length, including on-time graduates, divided by the number of students available for graduation.
- "Graduates Available for Employment" means the number of graduates minus the number of graduates unavailable for employment.
- "Graduates Unavailable for Employment" means the graduates who, after graduation,
 die, become incarcerated, are called to active military duty, are international students that
 leave the United States or do not have a visa allowing employment in the United States,
 or continuing their education in an accredited or bureau-approved postsecondary
 institution.
- "Graduates Employed in the Field" means graduates who beginning within six months after a student completes the applicable educational program are gainfully employed, whose employment has been reported, and for whom the institution has documented verification of employment. For occupations for which the state requires passing an examination available after a student completes an applicable educational program.
- "Placement Rate Employed in the Field" is calculated by dividing the number of graduates gainfully employed in the filed by the number of graduates available for employment.
- "Number of Graduates Taking Exam" is the number of graduates who took the first available exam in the reported calendar year.





- "First Available Exam Date" is the date for the first available exam after a student completed a program.
- "Passage Rate" is calculated by dividing the number of graduates who passed the exam by the number of graduates who took the reported licensing exam.
- "Number Who Passed First Available Exam" is the number of graduates who took and passed the first available licensing exam after completing the program.
- "No Salary Information Reported" is the number of graduates for whom, after making reasonable attempts, the school was not able to obtain salary information.



Student's Right To Cancel

1. You may cancel your contract for school, without any penalty or obligation up to and including the seventh calendar day following your first class session as described in the Notice of Cancellation form that will be given to you at the first class you attend.

Read the Notice of Cancellation form for an explanation of your cancellation rights and responsibilities. If you have lost your Notice of Cancellation form, ask the school for a sample copy.

- 2. After the end of the cancellation period, you also have the right to stop school at any time, and you have the right to receive a refund for the part of the course not taken. Your refund rights are described in the contract. If you have lost your contract, ask the school for a description of the refund policy
- 3. If the school closes before you graduate, you may be entitled to a refund. Contact the Bureau for Private Postsecondary Education at the address and telephone number printed below for information.
- 4. If you have any complaints, questions, or problems which you cannot work out with the school, write or call:

Bureau for Private Postsecondary Education PO Box 980818 Sacramento, CA 95798-0818 (916) 574-7774

Student's Initials:	Date:			
Initial only after yo	ou have had sufficient	time to read and	understand tl	he information



SCHOOL PERFORMANCE FACT SHEET CALENDAR YEARS 2021 & 2022

Medical Administrative Specialist, AS – 15 Months

On-Time Completion Rates (Graduation Rates)

Includes data for the two calendar years prior to reporting.

Calendar Year	Number of Students Who Began the Program	Students Available for Graduation	Number of On-Time Graduates	On-Time Completion Rate
2021	18	18	12	67%
2022	32	32	10	31%

Dudent 5 militais.	Student's Initials:	Date:
--------------------	---------------------	-------

Initial only after you have had sufficient time to read and understand the information.

Job Placement Rates

Includes data for the two calendar years prior to reporting.

Calendar	Number	Number of	Graduates	Graduates	Placement
Year	of	Graduates	Available for	Employed	Rate %
	Students		Employment	in the Field	Employed
	Who				in the Field
	Began				
	Program				
2021	18	12	13	7	54%
2022	32	13	14	12	86%

You may obtain from the institution a list of the employment positions determined to be in the field for which a student received education and training by contacting the Director of Career Services.



Gainfully Employed Categories

Includes data for the two calendar years prior to reporting.

Part-Time vs. Full-Time Employment

Calendar Year	Graduates Employed in the Field 20-29 Hours per Week	Graduates Employed in the Field at Least 30 Hours per Week	Total Graduates Employed in the Field
2021	2	5	7
2022	2	10	12

Student's Initials:	Date:
Initial only after you have had so	ufficient time to read and understand the information.

Single Position vs. Concurrent Aggregated Position

Calendar Year	Graduates Employed in the Field in a Single Position	Graduates Employed in the Field in Concurrent Aggregated Positions	Total Graduates Employed in the Field
2021	7	0	7
2022	12	0	12

Self-Employed / Freelance Positions

Calendar Year	Graduates Employed who are Self- Employed or Working Freelance	Total Graduate Employed in the Field
2021	0	7
2022	0	12



Institutional Employment

Calendar Year	Graduates Employed in the Field who are Employed by the Institution, an Employer Owned by the Institution, or an Employer who Shares Ownership with the Institution.	Total Graduates Employed in the Field
2021	0	7
2022	0	12

Student's Initials:	Date:
Initial only after you have had s	ufficient time to read and understand the information.

License Examination Passage Rates

Includes data for the two calendar years prior to reporting. This program does not have a license examination.

Calendar Year	Number of Graduates in Calendar Year	Number of Graduates Taking Exam	Number Who Passed First Available Exam	Number Who Failed First Available Exam	Passage Rate
2021	NA	NA	NA	NA	NA
2022	NA	NA	NA	NA	NA

Licensure examination passage data is not available from the state agency administering the examination. We are unable to collect data from 0 graduates.

Student's Initials: Date:	Initial only after you have had sufficient time to read and understand the information.				
	Student's Initials:	Date:			



Salary and Wage Information

Includes data for the two calendar years prior to reporting.

Annual salary and wages reported for graduates employed in the field.

Calend ar Year	Graduate s Available for Employm ent	Gradua tes Employ ed in Field	\$15,0 01 - \$20,0 00	\$30,0 01 - \$35,0 00	\$35,0 01 - \$40,0 00	\$40,0 01 - \$45,0 00	\$45,0 01 - \$50,0 00	No Salary Report ed
2021	13	7	2	1	3	1	0	0
2022	14	12	2	2	3	0	4	1

A list of sources used to substantiate salary disclosures is available from the school.	Please see
the Director of Career Services.	

Initial only after you have had sufficient time to read and understand the information.

Cost of Educational Program

Total charges for the program for students completing on-time in 2022: \$29,998. Total charges may be higher for students that do not complete on-time.

Total charges for the program for students completing on-time in 2021: \$28,594.50. Total charges may be higher for students that do not complete on-time.

Student's Initials:	Date:
Initial only after you have had s	ufficient time to read and understand the information.

Page **4** of **9**



Federal Student Loan Debt

Calendar	Most recent	The	The average	The
Year(s)	three-year	percentage of	amount of	percentage of
	cohort default	enrolled	federal student	graduates in
	rate, as	students in	loan debt of	2021/2022
	reported by the	2021/2022	2021/2022	who took out
	United State	receiving	graduates who	federal
	Department of	federal	took out	student loans
	Education ¹	student loans	federal student	to pay for this
		to pay for this	loans at this	program.
		program.	institution.	
2021	0.70%	69%	\$17,636	58%
2022	0.00%	78%	\$16,706	93%

¹The percentage of students who defaulted on their federal student loans is called the Cohort Default Rate (CDR). It shows the percentage of this school's students who were more than 270 days (9 months) behind on their federal student loans within three years of when the first payment was due. This is the most recent CDR reported by the U.S. Department of Education.

Student's Initials:	Date:	

Initial only after you have had sufficient time to read and understand the information.





This fact sheet is filed with the Bureau for Private Postsecondary Education. Regardless of any information you may have relating to completion rates, placement rates, starting salaries, or license exam passage rates, this fact sheet contains the information as calculated pursuant to state law.

Any questions a student may have regarding this fact sheet that have not been satisfactorily answered by the institution may be directed to the Bureau for Private Postsecondary Education at 1747 N. Market Blvd, Suite 225, Sacramento, CA 95834, www.bppe.ca.gov, toll-free telephone number (888)370-7589 or by fax (916)263-1897.

Student Name – Print	
Student Signature	Date
School Official	Date



Definitions

- "Number of Students who Began the Program" means the number of students who began a program who were scheduled to complete the program within 100% of the published program length within the reporting calendar year and excludes all students who cancelled during the cancellation period.
- "Students Available for Graduation" is the number of students who began the program minus the number of students who have died, been incarcerated, or been called to active military duty.
- "Number of On-time Graduates" is the number of students who completed the program within 100% of the published program length within the reporting calendar year.
- "On-time Completion Rate" is the number of on-time graduates divided by the number of students available for graduation.
- "150% Graduates" is the number of students who completed the program within 150% of the program length (includes on-time graduates).
- "150% Completion Rate" is the number of students who completed the program in the reported calendar year within 150% of the published program length, including on-time graduates, divided by the number of students available for graduation.
- "Graduates Available for Employment" means the number of graduates minus the number of graduates unavailable for employment.
- "Graduates Unavailable for Employment" means the graduates who, after graduation, die, become incarcerated, are called to active military duty, are international students that leave the United States or do not have a visa allowing employment in the United States, or continuing their education in an accredited or bureau-approved postsecondary institution.
- "Graduates Employed in the Field" means graduates who beginning within six months after a student completes the applicable educational program are gainfully employed, whose employment has been reported, and for whom the institution has documented verification of employment. For occupations for which the state requires passing an examination available after a student completes an applicable educational program.
- "Placement Rate Employed in the Field" is calculated by dividing the number of graduates gainfully employed in the filed by the number of graduates available for employment.
- "Number of Graduates Taking Exam" is the number of graduates who took the first available exam in the reported calendar year.





- "First Available Exam Date" is the date for the first available exam after a student completed a program.
- "Passage Rate" is calculated by dividing the number of graduates who passed the exam by the number of graduates who took the reported licensing exam.
- "Number Who Passed First Available Exam" is the number of graduates who took and passed the first available licensing exam after completing the program.
- "No Salary Information Reported" is the number of graduates for whom, after making reasonable attempts, the school was not able to obtain salary information.



Student's Right To Cancel

- 1. You may cancel your contract for school, without any penalty or obligation up to and including the seventh calendar day following your first class session as described in the Notice of Cancellation form that will be given to you at the first class you attend.
 - Read the Notice of Cancellation form for an explanation of your cancellation rights and responsibilities. If you have lost your Notice of Cancellation form, ask the school for a sample copy.
- 2. After the end of the cancellation period, you also have the right to stop school at any time, and you have the right to receive a refund for the part of the course not taken. Your refund rights are described in the contract. If you have lost your contract, ask the school for a description of the refund policy
- 3. If the school closes before you graduate, you may be entitled to a refund. Contact the Bureau for Private Postsecondary Education at the address and telephone number printed below for information.
- 4. If you have any complaints, questions, or problems which you cannot work out with the school, write or call:

Bureau for Private Postsecondary Education PO Box 980818 Sacramento, CA 95798-0818 (916) 574-7774

Student's Initials:	Date:	
Initial only after you have	e had sufficient time to	read and understand the information



SCHOOL PERFORMANCE FACT SHEET CALENDAR YEARS 2021 & 2022

Medical Administrative Specialist Hybrid, AS – 15 months

On-Time Completion Rates (Graduation Rates)

Includes data for the two calendar years prior to reporting.

Calendar Year	Number of Students Who Began the Program	Students Available for Graduation	Number of On-Time Graduates	On-Time Completion Rate
2021	*	*	*	*
2022	*	*	*	*

Dudent 5 militais.	Student's Initials:	Date:
--------------------	---------------------	-------

Initial only after you have had sufficient time to read and understand the information.

Job Placement Rates

Includes data for the two calendar years prior to reporting.

Calendar	Number	Number of	Graduates	Graduates	Placement
Year	of	Graduates	Available for	Employed	Rate %
	Students		Employment	in the Field	Employed
	Who				in the Field
	Began				
	Program				
2021	*	*	*	*	*
2022	*	*	*	*	*

You may obtain from the institution a list of the employment positions determined to be in the field for which a student received education and training by contacting the Director of Career Services.



Gainfully Employed Categories

Includes data for the two calendar years prior to reporting.

Part-Time vs. Full-Time Employment

Calendar Year	Graduates Employed in the Field 20-29 Hours per Week	Graduates Employed in the Field at Least 30 Hours per Week	Total Graduates Employed in the Field
2021	*	*	*
2022	*	*	*

Student's Initials:	Date:
Initial only after you have had s	ufficient time to read and understand the information.

Single Position vs. Concurrent Aggregated Position

Calendar Year	Graduates Employed in the Field in a Single Position	Graduates Employed in the Field in Concurrent Aggregated Positions	Total Graduates Employed in the Field
2021	*	*	*
2022	*	*	*

Self-Employed / Freelance Positions

Calendar Year	Graduates Employed who are Self- Employed or Working Freelance	Total Graduate Employed in the Field
2021	*	*
2022	*	*



Institutional Employment

Calendar	Graduates Employed in the Field who are	Total Graduates
Year	Employed by the Institution, an Employer	Employed in the
	Owned by the Institution, or an Employer	Field
	who Shares Ownership with the Institution.	
2021	*	*
2022	*	*

Student's Initials:	Date:
Initial only after you have had	sufficient time to read and understand the information

License Examination Passage Rates

Includes data for the two calendar years prior to reporting. This program does not have a license examination.

Calendar Year	Number of Graduates in Calendar Year	Number of Graduates Taking Exam	Number Who Passed First Available Exam	Number Who Failed First Available Exam	Passage Rate
2021	NA	NA	NA	NA	NA
2022	NA	NA	NA	NA	NA

Licensure examination passage data is not available from the state agency administering the examination. We are unable to collect data from 0 graduates.

Student's Initials: Date:	Initial only after you have h	ad sufficient time to read and understand the information.	
	Student's Initials:	Date:	



Salary and Wage Information

Includes data for the two calendar years prior to reporting.

Annual salary and wages reported for graduates employed in the field.

Calend ar Year	Graduates Available for Employme nt	Graduat es Employe d in Field	\$35,00 1 - \$40,00 0	\$40,00 1 - \$45,00 0	\$45,00 1 - \$50,00 0	\$50,00 1 - \$55,00 0	No Salary Reporte d
2021	*	*	*	*	*	*	*
2022	*	*	*	*	*	*	*

Initial only after you have had sufficient time to read and understand the information.	
Student's Initials: Date:	
the Director of Career Services.	
A list of sources used to substantiate salary disclosures is available from the school. Please see	

Cost of Educational Program

Total charges for the program for students completing on-time in 2022: \$29,998. Total charges may be higher for students that do not complete on-time.

Total charges for the program for students completing on-time in 2021: \$28,594.50. Total charges may be higher for students that do not complete on-time.

Initial only after y	you have had suf	ifficient time to read	and understand the in	nformation.
Student's Initials:	1	Date:		



Federal Student Loan Debt

Calendar	Most recent	The	The average	The
Year(s)	three-year	percentage of	amount of	percentage of
	cohort default	enrolled	federal student	graduates in
	rate, as	students in	loan debt of	2021/2022
	reported by the	2021/2022	2021/2022	who took out
	United State	receiving	graduates who	federal
	Department of	federal	took out	student loans
	Education ¹	student loans	federal student	to pay for this
		to pay for this	loans at this	program.
		program.	institution.	
2021	0.70%	*	\$17,636	*
2022	0.00%	*	\$16,706	*

The percentage of students who defaulted on their federal student loans is called the Cohort Default Rate (CDR). It shows the percentage of this school's students who were more than 270 days (9 months) behind on their federal student loans within three years of when the first payment was due. This is the most recent CDR reported by the U.S. Department of Education.

Student's Initials: Da	te:
------------------------	-----

Initial only after you have had sufficient time to read and understand the information.





This fact sheet is filed with the Bureau for Private Postsecondary Education. Regardless of any information you may have relating to completion rates, placement rates, starting salaries, or license exam passage rates, this fact sheet contains the information as calculated pursuant to state law.

Any questions a student may have regarding this fact sheet that have not been satisfactorily answered by the institution may be directed to the Bureau for Private Postsecondary Education at 1747 N. Market Blvd, Suite 225, Sacramento, CA 95834, www.bppe.ca.gov, toll-free telephone number (888)370-7589 or by fax (916)263-1897.

Student Name – Print	
Student Signature	Date
School Official	Date

*This program is new. Therefore, the number of students who graduate, the number of students who are placed, or the starting salary you can earn after finishing the educational program are unknown at this time. Information regarding general salary and placement statistics may be available for government sources or from the institution, but is not equivalent to actual performance data. This program was approved by the Bureau on 3/24/2021. As of 12/1/2024, two full years of data for this program will be available.



Definitions

- "Number of Students who Began the Program" means the number of students who began a program who were scheduled to complete the program within 100% of the published program length within the reporting calendar year and excludes all students who cancelled during the cancellation period.
- "Students Available for Graduation" is the number of students who began the program minus the number of students who have died, been incarcerated, or been called to active military duty.
- "Number of On-time Graduates" is the number of students who completed the program within 100% of the published program length within the reporting calendar year.
- "On-time Completion Rate" is the number of on-time graduates divided by the number of students available for graduation.
- "150% Graduates" is the number of students who completed the program within 150% of the program length (includes on-time graduates).
- "150% Completion Rate" is the number of students who completed the program in the reported calendar year within 150% of the published program length, including on-time graduates, divided by the number of students available for graduation.
- "Graduates Available for Employment" means the number of graduates minus the number of graduates unavailable for employment.
- "Graduates Unavailable for Employment" means the graduates who, after graduation,
 die, become incarcerated, are called to active military duty, are international students that
 leave the United States or do not have a visa allowing employment in the United States,
 or continuing their education in an accredited or bureau-approved postsecondary
 institution.
- "Graduates Employed in the Field" means graduates who beginning within six months after a student completes the applicable educational program are gainfully employed, whose employment has been reported, and for whom the institution has documented verification of employment. For occupations for which the state requires passing an examination available after a student completes an applicable educational program.
- "Placement Rate Employed in the Field" is calculated by dividing the number of graduates gainfully employed in the filed by the number of graduates available for employment.
- "Number of Graduates Taking Exam" is the number of graduates who took the first available exam in the reported calendar year.
- "First Available Exam Date" is the date for the first available exam after a student completed a program.





- "Passage Rate" is calculated by dividing the number of graduates who passed the exam by the number of graduates who took the reported licensing exam.
- "Number Who Passed First Available Exam" is the number of graduates who took and passed the first available licensing exam after completing the program.
- "No Salary Information Reported" is the number of graduates for whom, after making reasonable attempts, the school was not able to obtain salary information.



Student's Right To Cancel

1. You may cancel your contract for school, without any penalty or obligation up to and including the seventh calendar day following your first class session as described in the Notice of Cancellation form that will be given to you at the first class you attend.

Read the Notice of Cancellation form for an explanation of your cancellation rights and responsibilities. If you have lost your Notice of Cancellation form, ask the school for a sample copy.

- 2. After the end of the cancellation period, you also have the right to stop school at any time, and you have the right to receive a refund for the part of the course not taken. Your refund rights are described in the contract. If you have lost your contract, ask the school for a description of the refund policy
- 3. If the school closes before you graduate, you may be entitled to a refund. Contact the Bureau for Private Postsecondary Education at the address and telephone number printed below for information.
- 4. If you have any complaints, questions, or problems which you cannot work out with the school, write or call:

Bureau for Private Postsecondary Education PO Box 980818 Sacramento, CA 95798-0818 (916) 574-7774

Student's Initials:		Date:			
Initial only after y	you have had suffi	cient time to	read and unders	stand the i	nformation.



SCHOOL PERFORMANCE FACT SHEET CALENDAR YEARS 2021 & 2022

Occupational Therapy Assistant, AS – 20 Months On-Time Completion Rates (Graduation Rates)

Includes data for the two calendar years prior to reporting.

Calendar Year	Number of Students Who Began the Program	Students Available for Graduation	Number of On-Time Graduates	On-Time Completion Rate
2021	0	0	0	0
			13	72%

Dudent 5 militais.	Student's Initials:	Date:
--------------------	---------------------	-------

Initial only after you have had sufficient time to read and understand the information.

Job Placement Rates

Includes data for the two calendar years prior to reporting.

Calendar Year	Number of Students Who Began Program	Number of Graduates	Graduates Available for Employment	Graduates Employed in the Field	Placement Rate % Employed in the Field
2021	0	0	0	0	0
2022	18	13	15	7	47%

You may obtain from the institution a list of the employment positions determined to be in the field for which a student received education and training by contacting the Director of Career Services.



Gainfully Employed Categories

Includes data for the two calendar years prior to reporting.

Part-Time vs. Full-Time Employment

Calendar Year	Graduates Employed in the Field 20-29 Hours per Week	Graduates Employed in the Field at Least 30 Hours per Week	Total Graduates Employed in the Field
2021	0	0	0
2022	3	4	7

Student's Initials:	Date:	

Initial only after you have had sufficient time to read and understand the information.

Single Position vs. Concurrent Aggregated Position

Calendar Year	Graduates Employed in the Field in a Single Position	Graduates Employed in the Field in Concurrent Aggregated Positions	Total Graduates Employed in the Field
2021	0	0	0
2022	7	0	7

Self-Employed / Freelance Positions

Calendar Year	Graduates Employed who are Self- Employed or Working Freelance	Total Graduate Employed in the Field
2021	0	0
2022	0	7



Institutional Employment

Calendar	Graduates Employed in the Field who are	Total Graduates
Year	Employed by the Institution, an Employer	Employed in the
	Owned by the Institution, or an Employer	Field
	who Shares Ownership with the Institution.	
2021	0	0
2022		7

Student's Initials:	Date:		
Initial only after y	you have had sufficient tir	me to read and understand the info	rmation.

License Examination Passage Rates

Includes data for the two calendar years prior to reporting. This program does not have a license examination.

Calendar Year	Number of Graduates in Calendar Year	Number of Graduates Taking Exam	Number Who Passed First Available Exam	Number Who Failed First Available Exam	Passage Rate
2021	NA	NA	NA	NA	NA
2022	15	13	9	4	69%

Licensure examination passage data is not available from the state agency administering the examination. We are unable to collect data from 0 graduates.

Initial only after you hav	e had sufficient time	e to read and understand the in	formation.
Student's Initials:	Date:		



Salary and Wage Information

Includes data for the two calendar years prior to reporting.

Annual salary and wages reported for graduates employed in the field.

Calend ar Year	Graduate s Available for Employm ent	Gradua tes Employ ed in Field	\$15,0 01 - \$20,0 00	\$30,0 01 - \$35,0 00	\$45,0 01 - \$50,0 00	\$60,0 01 - \$65,0 00	\$70,0 01 - \$75,0 00	No Salary Report ed
2021	0	0	0	0	0	0	0	0
2022	15	7	1	2	0	1	3	0

A list of sources used to substantia	te salary disclosures is available from the	school. Please see
the Director of Career Services.		
Student's Initials:	Date:	

Initial only after you have had sufficient time to read and understand the information.

Cost of Educational Program

Total charges for the program for students completing on-time in 2022: \$50,080. Total charges may be higher for students that do not complete on-time.

Total charges for the program for students completing on-time in 2021: \$49,980. Total charges may be higher for students that do not complete on-time.

Initial only after you have had su	ufficient time to read and understand the information.
Student's Initials:	Date:

Page 4 of 9



Federal Student Loan Debt

Calendar	Most recent	The	The average	The
Year(s)	three-year	percentage of	amount of	percentage of
	cohort default	enrolled	federal student	graduates in
	rate, as	students in	loan debt of	2021/2022
	reported by the	2021/2022	2021/2022	who took out
	United State	receiving	graduates who	federal
	Department of	federal	took out	student loans
	Education ¹	student loans	federal student	to pay for this
		to pay for this	loans at this	program.
		program.	institution.	
2021	0.70%	NA	\$17,636	NA
2022	0.00%	72%	\$16,706	73%

¹The percentage of students who defaulted on their federal student loans is called the Cohort Default Rate (CDR). It shows the percentage of this school's students who were more than 270 days (9 months) behind on their federal student loans within three years of when the first payment was due. This is the most recent CDR reported by the U.S. Department of Education.

Initial on	ly after you	n have had	sufficient	time to read	and unde	rstand the i	nformation
minual on	iy aitti yot	u nave nau	Summerchit	unic to i cau	anu unuv	i stanu tiit i	mul manum.

Student's Initials: _____ Date: ____





This fact sheet is filed with the Bureau for Private Postsecondary Education. Regardless of any information you may have relating to completion rates, placement rates, starting salaries, or license exam passage rates, this fact sheet contains the information as calculated pursuant to state law.

Any questions a student may have regarding this fact sheet that have not been satisfactorily answered by the institution may be directed to the Bureau for Private Postsecondary Education at 1747 N. Market Blvd, Suite 225, Sacramento, CA 95834, www.bppe.ca.gov, toll-free telephone number (888)370-7589 or by fax (916)263-1897.

Student Name – Print	
Student I vanie I i inc	
Student Signature	Date
School Official	Date

*This program is new. Therefore, the number of students who graduate, the number of students who are placed, or the starting salary you can earn after finishing the educational program are unknown at this time. Information regarding general salary and placement statistics may be available for government sources or from the institution, but is not equivalent to actual performance data. This program was approved by the Bureau on 1/30/2020. As of 12/01/2024, two full years of data for this program will be available.



Definitions

- "Number of Students who Began the Program" means the number of students who began a program who were scheduled to complete the program within 100% of the published program length within the reporting calendar year and excludes all students who cancelled during the cancellation period.
- "Students Available for Graduation" is the number of students who began the program minus the number of students who have died, been incarcerated, or been called to active military duty.
- "Number of On-time Graduates" is the number of students who completed the program within 100% of the published program length within the reporting calendar year.
- "On-time Completion Rate" is the number of on-time graduates divided by the number of students available for graduation.
- "150% Graduates" is the number of students who completed the program within 150% of the program length (includes on-time graduates).
- "150% Completion Rate" is the number of students who completed the program in the reported calendar year within 150% of the published program length, including on-time graduates, divided by the number of students available for graduation.
- "Graduates Available for Employment" means the number of graduates minus the number of graduates unavailable for employment.
- "Graduates Unavailable for Employment" means the graduates who, after graduation,
 die, become incarcerated, are called to active military duty, are international students that
 leave the United States or do not have a visa allowing employment in the United States,
 or continuing their education in an accredited or bureau-approved postsecondary
 institution.
- "Graduates Employed in the Field" means graduates who beginning within six months after a student completes the applicable educational program are gainfully employed, whose employment has been reported, and for whom the institution has documented verification of employment. For occupations for which the state requires passing an examination available after a student completes an applicable educational program.
- "Placement Rate Employed in the Field" is calculated by dividing the number of graduates gainfully employed in the filed by the number of graduates available for employment.
- "Number of Graduates Taking Exam" is the number of graduates who took the first available exam in the reported calendar year.
- "First Available Exam Date" is the date for the first available exam after a student completed a program.





- "Passage Rate" is calculated by dividing the number of graduates who passed the exam by the number of graduates who took the reported licensing exam.
- "Number Who Passed First Available Exam" is the number of graduates who took and passed the first available licensing exam after completing the program.
- "No Salary Information Reported" is the number of graduates for whom, after making reasonable attempts, the school was not able to obtain salary information.



Student's Right To Cancel

- 1. You may cancel your contract for school, without any penalty or obligation up to and including the seventh calendar day following your first class session as described in the Notice of Cancellation form that will be given to you at the first class you attend.
 - Read the Notice of Cancellation form for an explanation of your cancellation rights and responsibilities. If you have lost your Notice of Cancellation form, ask the school for a sample copy.
- 2. After the end of the cancellation period, you also have the right to stop school at any time, and you have the right to receive a refund for the part of the course not taken. Your refund rights are described in the contract. If you have lost your contract, ask the school for a description of the refund policy
- 3. If the school closes before you graduate, you may be entitled to a refund. Contact the Bureau for Private Postsecondary Education at the address and telephone number printed below for information.
- 4. If you have any complaints, questions, or problems which you cannot work out with the school, write or call:

Bureau for Private Postsecondary Education PO Box 980818 Sacramento, CA 95798-0818 (916) 574-7774

Student's Initials:	Date: _			
Initial only after you	u have had sufficient t	ime to read and	understand	the information



SCHOOL PERFORMANCE FACT SHEET CALENDAR YEARS 2021 & 2022

Veterinary Technology, AS – 19 Months

On-Time Completion Rates (Graduation Rates)

Includes data for the two calendar years prior to reporting.

Calendar Year	Number of Students Who Began the Program	Students Available for Graduation	Number of On-Time Graduates	On-Time Completion Rate
2021	130	130	67	52%
2022	62	62	34	55%

Student's Initials:	Date:

Initial only after you have had sufficient time to read and understand the information.

Students Completing Within 150% of the Published Program Length

Calendar Year	Number of Students Who Began the Program	Students Available for Graduation	150% Graduates	150% Completion Rate
2019	65	65	43	66%
2020	67	66	38	58%
2021	130	130	69	53%
2022	62	62	34	55%

Student's Initials:	Date:	

Initial only after you have had sufficient time to read and understand the information.



Job Placement Rates

Includes data for the two calendar years prior to reporting.

Calendar Year	Number of Students Who Began Program	Number of Graduates	Graduates Available for Employment	Graduates Employed in the Field	Placement Rate % Employed in the Field
2021	130	69	40	34	85%
2022	62	34	37	31	84%

You may obtain from the institution a list of the employment positions determined to be in the field for which a student received education and training by contacting the Director of Career Services.

Gainfully Employed Categories

Includes data for the two calendar years prior to reporting.

Part-Time vs. Full-Time Employment

Calendar Year	Graduates Employed in the Field 20-29 Hours per Week	Graduates Employed in the Field at Least 30 Hours per Week	Total Graduates Employed in the Field
2021	4	30	34
2022	7	24	31

Student's Initials:	Date:	
Initial only after you have	ad sufficient time to read and understand the information	١.



Single Position vs. Concurrent Aggregated Position

Calendar Year	Graduates Employed in the Field in a Single Position	Graduates Employed in the Field in Concurrent Aggregated Positions	Total Graduates Employed in the Field
2021	34	0	34
2022	31	0	31

Self-Employed / Freelance Positions

Calendar Year	Graduates Employed who are Self- Employed or Working Freelance	Total Graduate Employed in the Field
2021	0	34
2022	0	31

Institutional Employment

Calendar	Graduates Employed in the Field who are	Total Graduates
Year	Employed by the Institution, an Employer	Employed in the
	Owned by the Institution, or an Employer	Field
	who Shares Ownership with the Institution.	
2021	0	34
2022	0	31

Student's Initials:	Date:		
•	-		

Initial only after you have had sufficient time to read and understand the information.



License Examination Passage Rates

Includes data for the two calendar years prior to reporting. This program does not have a license examination.

Calendar Year	Number of Graduates in Calendar Year	Number of Graduates Taking Exam	Number Who Passed First Available Exam	Number Who Failed First Available Exam	Passage Rate
2021	NA	NA	NA	NA	NA
2022	NA	NA	NA	NA	NA

Licensure examination passage data is not available from the state agency administering the examination. We are unable to collect data from 0 graduates.

Student's Initials:	Date:
Initial only after you have had s	ufficient time to read and understand the information.



Salary and Wage Information

Includes data for the two calendar years prior to reporting.

Annual salary and wages reported for graduates employed in the field.

Calen dar Year	Graduat es Availabl e for Employ ment	Gradu ates Emplo yed in Field	\$15, 001 - \$20, 000	\$20, 001 - \$25, 000	\$30, 001 - \$35, 000	\$35, 001 - \$40, 000	\$40, 001 - \$45, 000	\$45, 001 - \$50, 000	No Salar y Repor ted
2021	40	34	3	0	11	13	5	1	1
2022	37	31	5	2	3	16	3	2	0

A list of sources used to substantiate salary disclosures is available from the school. Please see the Director of Career Services.

Student's Initials:	Date:
Initial only after you have had s	ufficient time to read and understand the information.

Cost of Educational Program

Total charges for the program for students completing on-time in 2022: \$39,988. Total charges may be higher for students that do not complete on-time.

Total charges for the program for students completing on-time in 2021: \$35,298.50. Total charges may be higher for students that do not complete on-time.

Student's Initials: ______ Date: ______

Initial only after you have had sufficient time to read and understand the information.



Federal Student Loan Debt

Calendar	Most recent	The	The average	The
Year(s)	three-year	percentage of	amount of	percentage of
	cohort default rate, as	enrolled students in	federal student loan debt of	graduates in 2021/2022
	reported by the	2021/2022	2021/2022	who took out
	United State	receiving	graduates who	federal
	Department of	federal	took out	student loans
	Education ¹	student loans	federal student	to pay for this
		to pay for this	loans at this	program.
		program.	institution.	
2021	0.70%	73%	\$17,636	42%
2022	0.00%	75%	\$16,706	78%

¹ The percentage of students who	defaulted on their federal student loans is called the Cohort
Default Rate (CDR). It shows th	e percentage of this school's students who were more than 270
days (9 months) behind on their f	Federal student loans within three years of when the first
payment was due. This is the mo	ost recent CDR reported by the U.S. Department of Education.
Student's Initials:	Date:

Initial only after you have had sufficient time to read and understand the information.





This fact sheet is filed with the Bureau for Private Postsecondary Education. Regardless of any information you may have relating to completion rates, placement rates, starting salaries, or license exam passage rates, this fact sheet contains the information as calculated pursuant to state law.

Any questions a student may have regarding this fact sheet that have not been satisfactorily answered by the institution may be directed to the Bureau for Private Postsecondary Education at 1747 N. Market Blvd, Suite 225, Sacramento, CA 95834, www.bppe.ca.gov, toll-free telephone number (888)370-7589 or by fax (916)263-1897.

G. 1 AN P. A	
Student Name – Print	
Student Signature	Date
School Official	Date



Definitions

- "Number of Students who Began the Program" means the number of students who began a program who were scheduled to complete the program within 100% of the published program length within the reporting calendar year and excludes all students who cancelled during the cancellation period.
- "Students Available for Graduation" is the number of students who began the program minus the number of students who have died, been incarcerated, or been called to active military duty.
- "Number of On-time Graduates" is the number of students who completed the program within 100% of the published program length within the reporting calendar year.
- "On-time Completion Rate" is the number of on-time graduates divided by the number of students available for graduation.
- "150% Graduates" is the number of students who completed the program within 150% of the program length (includes on-time graduates).
- "150% Completion Rate" is the number of students who completed the program in the reported calendar year within 150% of the published program length, including on-time graduates, divided by the number of students available for graduation.
- "Graduates Available for Employment" means the number of graduates minus the number of graduates unavailable for employment.
- "Graduates Unavailable for Employment" means the graduates who, after graduation,
 die, become incarcerated, are called to active military duty, are international students that
 leave the United States or do not have a visa allowing employment in the United States,
 or continuing their education in an accredited or bureau-approved postsecondary
 institution.
- "Graduates Employed in the Field" means graduates who beginning within six months after a student completes the applicable educational program are gainfully employed, whose employment has been reported, and for whom the institution has documented verification of employment. For occupations for which the state requires passing an examination available after a student completes an applicable educational program.
- "Placement Rate Employed in the Field" is calculated by dividing the number of graduates gainfully employed in the filed by the number of graduates available for employment.
- "Number of Graduates Taking Exam" is the number of graduates who took the first available exam in the reported calendar year.
- "First Available Exam Date" is the date for the first available exam after a student completed a program.
- "Passage Rate" is calculated by dividing the number of graduates who passed the exam by the number of graduates who took the reported licensing exam.



Platt College 1400 South Douglass Rd Suite 150, Anaheim CA 92806 714-333-9606 • www.plattcollege.edu

- "Number Who Passed First Available Exam" is the number of graduates who took and passed the first available licensing exam after completing the program.
- "No Salary Information Reported" is the number of graduates for whom, after making reasonable attempts, the school was not able to obtain salary information.



Student's Right To Cancel

1. You may cancel your contract for school, without any penalty or obligation up to and including the seventh calendar day following your first class session as described in the Notice of Cancellation form that will be given to you at the first class you attend.

Read the Notice of Cancellation form for an explanation of your cancellation rights and responsibilities. If you have lost your Notice of Cancellation form, ask the school for a sample copy.

- 2. After the end of the cancellation period, you also have the right to stop school at any time, and you have the right to receive a refund for the part of the course not taken. Your refund rights are described in the contract. If you have lost your contract, ask the school for a description of the refund policy
- 3. If the school closes before you graduate, you may be entitled to a refund. Contact the Bureau for Private Postsecondary Education at the address and telephone number printed below for information.
- 4. If you have any complaints, questions, or problems which you cannot work out with the school, write or call:

Bureau for Private Postsecondary Education PO Box 980818 Sacramento, CA 95798-0818 (916) 574-7774

Student's Initials:	Date:	_
Initial only after you ha	eve had sufficient time to read a	nd understand the information



SCHOOL PERFORMANCE FACT SHEET CALENDAR YEARS 2021 & 2022

Business Management, BA – 25 Months

On-Time Completion Rates (Graduation Rates)

Includes data for the two calendar years prior to reporting.

Calendar Year	Number of Students Who Began the Program	Students Available for Graduation	Number of On-Time Graduates	On-Time Completion Rate
2021	0	0	0	0
2022	0	0	0	0

Student's Initials:	Date:
---------------------	-------

Initial only after you have had sufficient time to read and understand the information.

Job Placement Rates

Includes data for the two calendar years prior to reporting.

Calendar Year	Number of Students Who Began Program	Number of Graduates	Graduates Available for Employment	Graduates Employed in the Field	Placement Rate % Employed in the Field
2021	0	0	0	0	0
2022	0	0	0	0	0

You may obtain from the institution a list of the employment positions determined to be in the field for which a student received education and training by contacting the Director of Career Services.



Gainfully Employed Categories

Includes data for the two calendar years prior to reporting.

Part-Time vs. Full-Time Employment

Calendar Year	Graduates Employed in the Field 20-29 Hours per Week	Graduates Employed in the Field at Least 30 Hours per Week	Total Graduates Employed in the Field
2021	0	0	0
2022	0	0	0

Student's Initials:	Date:	

Initial only after you have had sufficient time to read and understand the information.

Single Position vs. Concurrent Aggregated Position

Calendar Year	Graduates Employed in the Field in a Single Position	Graduates Employed in the Field in Concurrent Aggregated Positions	Total Graduates Employed in the Field
2021	0	0	0
2022	0	0	0

Self-Employed / Freelance Positions

Calendar Year	Graduates Employed who are Self- Employed or Working Freelance	Total Graduate Employed in the Field
2021	0	0
2022	0	0



Institutional Employment

Calendar	Graduates Employed in the Field who are	Total Graduates
Year	Employed by the Institution, an Employer	Employed in the
	Owned by the Institution, or an Employer	Field
	who Shares Ownership with the Institution.	
2021	0	0

Student's Initials:	Date:	
Initial only after yo	ou have had sufficient time to	o read and understand the information.

License Examination Passage Rates

Includes data for the two calendar years prior to reporting. This program does not have a license examination.

Calendar	Number of	Number of	Number	Number	Passage
Year	Graduates in Colordar	Graduates	Who	Who Failed	Rate
	in Calendar Year	Taking Exam	Passed First	First Available	
	rear	LXAIII			
			Available	Exam	
			Exam		
2021	NA	NA	NA	NA	NA
2022	NA	NA	NA	NA	NA

Licensure examination passage data is not available from the state agency administering the examination. We are unable to collect data from 0 graduates.

Initial only after you have had s	sufficient time to read and understand the information.
Student's Initials:	Date:



Salary and Wage Information

Includes data for the two calendar years prior to reporting.

Annual salary and wages reported for graduates employed in the field.

Calen dar Year	Graduat es Availabl e for Employ ment	Gradu ates Emplo yed in Field	\$20, 001 - \$25, 000	\$35, 001 - \$40, 000	\$40, 001 - \$45, 000	\$45, 001 - \$50, 000	\$50, 001 - \$55, 000	\$55, 001 - \$60, 000	No Salar y Repor ted
2021	0	0	0	0	0	0	0	0	0
2022	0	0	0	0	0	0	0	0	0

A list of sources used to substantia	te salary disclosures is available from the school.	Please see
the Director of Career Services.		
Student's Initials:	Date:	

Initial only after you have had sufficient time to read and understand the information.

Cost of Educational Program

Total charges for the program for students completing on-time in 2022: \$49,993. Total charges may be higher for students that do not completed on-time.

Total charges for the program for students completing on-time in 2021: \$47,321.50. Total charges may be higher for students that do not completed on-time.

Student's Initials:	Date:
Initial only after you have had s	ufficient time to read and understand the information

Page 4 of 9



Federal Student Loan Debt

Calendar	Most recent	The	The average	The
Year(s)	three-year	percentage of	amount of	percentage of
	cohort default	enrolled	federal student	graduates in
	rate, as	students in	loan debt of	2021/2022
	reported by the	2021/2022	2021/2022	who took out
	United State	receiving	graduates who	federal
	Department of	federal	took out	student loans
	Education ¹	student loans	federal student	to pay for this
		to pay for this	loans at this	program.
		program.	institution.	
2021	0.70%	NA	\$17,636	NA
2022	0.00%	NA	\$16,706	NA

¹The percentage of students who defaulted on their federal student loans is called the Cohort Default Rate (CDR). It shows the percentage of this school's students who were more than 270 days (9 months) behind on their federal student loans within three years of when the first payment was due. This is the most recent CDR reported by the U.S. Department of Education.

Student's Initials:	Date:
Initial only after you have had so	ufficient time to read and understand the information.





This fact sheet is filed with the Bureau for Private Postsecondary Education. Regardless of any information you may have relating to completion rates, placement rates, starting salaries, or license exam passage rates, this fact sheet contains the information as calculated pursuant to state law.

Any questions a student may have regarding this fact sheet that have not been satisfactorily answered by the institution may be directed to the Bureau for Private Postsecondary Education at 1747 N. Market Blvd, Suite 225, Sacramento, CA 95834, www.bppe.ca.gov, toll-free telephone number (888)370-7589 or by fax (916)263-1897.

Student Name – Print	_	
Student Signature	Date	
School Official	Date	

*This program is new. Therefore, the number of students who graduate, the number of students who are placed, or the starting salary you can earn after finishing the educational program are unknown at this time. Information regarding general salary and placement statistics may be available for government sources or from the institution, but is not equivalent to actual performance data. This program was approved by the Bureau on 04/23/2018. As of 12/01/2023, two full years of data for this program will be available.



Definitions

- "Number of Students who Began the Program" means the number of students who began a program who were scheduled to complete the program within 100% of the published program length within the reporting calendar year and excludes all students who cancelled during the cancellation period.
- "Students Available for Graduation" is the number of students who began the program minus the number of students who have died, been incarcerated, or been called to active military duty.
- "Number of On-time Graduates" is the number of students who completed the program within 100% of the published program length within the reporting calendar year.
- "On-time Completion Rate" is the number of on-time graduates divided by the number of students available for graduation.
- "150% Graduates" is the number of students who completed the program within 150% of the program length (includes on-time graduates).
- "150% Completion Rate" is the number of students who completed the program in the reported calendar year within 150% of the published program length, including on-time graduates, divided by the number of students available for graduation.
- "Graduates Available for Employment" means the number of graduates minus the number of graduates unavailable for employment.
- "Graduates Unavailable for Employment" means the graduates who, after graduation,
 die, become incarcerated, are called to active military duty, are international students that
 leave the United States or do not have a visa allowing employment in the United States,
 or continuing their education in an accredited or bureau-approved postsecondary
 institution.
- "Graduates Employed in the Field" means graduates who beginning within six months after a student completes the applicable educational program are gainfully employed, whose employment has been reported, and for whom the institution has documented verification of employment. For occupations for which the state requires passing an examination available after a student completes an applicable educational program.
- "Placement Rate Employed in the Field" is calculated by dividing the number of graduates gainfully employed in the filed by the number of graduates available for employment.
- "Number of Graduates Taking Exam" is the number of graduates who took the first available exam in the reported calendar year.
- "First Available Exam Date" is the date for the first available exam after a student completed a program.





- "Passage Rate" is calculated by dividing the number of graduates who passed the exam by the number of graduates who took the reported licensing exam.
- "Number Who Passed First Available Exam" is the number of graduates who took and passed the first available licensing exam after completing the program.
- "No Salary Information Reported" is the number of graduates for whom, after making reasonable attempts, the school was not able to obtain salary information.



Student's Right To Cancel

- 1. You may cancel your contract for school, without any penalty or obligation up to and including the seventh calendar day following your first class session as described in the Notice of Cancellation form that will be given to you at the first class you attend.
 - Read the Notice of Cancellation form for an explanation of your cancellation rights and responsibilities. If you have lost your Notice of Cancellation form, ask the school for a sample copy.
- 2. After the end of the cancellation period, you also have the right to stop school at any time, and you have the right to receive a refund for the part of the course not taken. Your refund rights are described in the contract. If you have lost your contract, ask the school for a description of the refund policy
- 3. If the school closes before you graduate, you may be entitled to a refund. Contact the Bureau for Private Postsecondary Education at the address and telephone number printed below for information.
- 4. If you have any complaints, questions, or problems which you cannot work out with the school, write or call:

Bureau for Private Postsecondary Education PO Box 980818 Sacramento, CA 95798-0818 (916) 574-7774

Student's Initials:	Date:	
Initial only after you have	ve had sufficient time to r	ead and understand the information.



SCHOOL PERFORMANCE FACT SHEET CALENDAR YEARS 2021 & 2022

Criminal Justice, BA – 30 Months

On-Time Completion Rates (Graduation Rates)

Includes data for the two calendar years prior to reporting.

Calendar Year	Number of Students Who Began the Program	Students Available for Graduation	Number of On-Time Graduates	On-Time Completion Rate
2021	0	0	0	0
2022	0	0	0	0

Student's Initials:	Date:
---------------------	-------

Initial only after you have had sufficient time to read and understand the information.

Job Placement Rates

Includes data for the two calendar years prior to reporting.

Calendar	Number	Number of	Graduates	Graduates	Placement
Year	of	Graduates	Available for	Employed	Rate %
	Students		Employment	in the Field	Employed
	Who				in the Field
	Began				
	Program				
2021	0	0	2	2	100%
2022	0	0	0	0	0

You may obtain from the institution a list of the employment positions determined to be in the field for which a student received education and training by contacting the Director of Career Services.



Gainfully Employed Categories

Includes data for the two calendar years prior to reporting.

Part-Time vs. Full-Time Employment

Calendar Year	Graduates Employed in the Field 20-29 Hours per Week	Graduates Employed in the Field at Least 30 Hours per Week	Total Graduates Employed in the Field
2021	0	2	2
2022	0	0	0

Student's Initials:	Date:
Initial only after you have had s	ufficient time to read and understand the information.

Single Position vs. Concurrent Aggregated Position

Calendar Year	Graduates Employed in the Field in a Single Position	Graduates Employed in the Field in Concurrent Aggregated Positions	Total Graduates Employed in the Field
2021	2	0	2
2022	0	0	0

Self-Employed / Freelance Positions

Calendar Year	Graduates Employed who are Self- Employed or Working Freelance	Total Graduate Employed in the Field
2021	0	2
2022	0	0



Institutional Employment

Calendar Year	Graduates Employed in the Field who are Employed by the Institution, an Employer Owned by the Institution, or an Employer who Shares Ownership with the Institution.	Total Graduates Employed in the Field	
2021	0	2	
2022	0	0	

Initial only after you	u have had sufficient tim	ne to read and under	rstand the information.
Student's Initials:	Date:		

License Examination Passage Rates

Includes data for the two calendar years prior to reporting. This program does not have a license examination.

Calendar	Number of	Number of	Number	Number	Passage
Year	Graduates in Colordar	Graduates	Who	Who Failed	Rate
	in Calendar Year	Taking Exam	Passed First	First Available	
	rear	LXAIII			
			Available	Exam	
			Exam		
2021	NA	NA	NA	NA	NA
2022	NA	NA	NA	NA	NA

Licensure examination passage data is not available from the state agency administering the examination. We are unable to collect data from 0 graduates.

Initial only after you have had s	ufficient time to read and understand the information
Student's Initials:	Date:



Salary and Wage Information

Includes data for the two calendar years prior to reporting.

Annual salary and wages reported for graduates employed in the field.

Calen dar Year	Graduat es Availabl e for Employ ment	Gradu ates Emplo yed in Field	\$20, 001 - \$25, 000	\$35, 001 - \$40, 000	\$40, 001 - \$45, 000	\$45, 001 - \$50, 000	\$50, 001 - \$55, 000	\$55, 001 - \$60, 000	No Salar y Repor ted
2021	2	2	0	2	0	0	0	0	0
2022	0	0	0	0	0	0	0	0	0

A list of sources used to substantiate salary disclosures is available from the school. Please see the Director of Career Services.

Student's Initials: _____ Date: ____

Initial only after you have had sufficient time to read and understand the information.

Cost of Educational Program

Total charges for the program for students completing on-time in 2022: \$53,456.50. Total charges may be higher for students that do not complete on-time.

Total charges for the program for students completing on-time in 2021: \$57,118.50. Total charges may be higher for students that do not complete on-time.

Student's Initials:	Date:
---------------------	-------

Initial only after you have had sufficient time to read and understand the information.



Federal Student Loan Debt

Calendar	Most recent	The	The average	The
Year(s)	three-year	percentage of	amount of	percentage of
	cohort default	enrolled	federal student	graduates in
	rate, as	students in	loan debt of	2021/2022
	reported by the	2021/2022	2021/2022	who took out
	United State	receiving	graduates who	federal
	Department of	federal	took out	student loans
	Education ¹	student loans	federal student	to pay for this
		to pay for this	loans at this	program.
		program.	institution.	
2021	0.70%	50%	\$17,636	67%
2022	0.00%	0%	\$16,706	0%

¹The percentage of students who defaulted on their federal student loans is called the Cohort Default Rate (CDR). It shows the percentage of this school's students who were more than 270 days (9 months) behind on their federal student loans within three years of when the first payment was due. This is the most recent CDR reported by the U.S. Department of Education.

Student's Initials:	Date:
Initial only after you have had s	ufficient time to read and understand the information.



Platt College 1400 South Douglass Rd Suite 150, Anaheim CA 92806 714-333-9606 • www.plattcollege.edu

This fact sheet is filed with the Bureau for Private Postsecondary Education. Regardless of any information you may have relating to completion rates, placement rates, starting salaries, or license exam passage rates, this fact sheet contains the information as calculated pursuant to state law.

Any questions a student may have regarding this fact sheet that have not been satisfactorily answered by the institution may be directed to the Bureau for Private Postsecondary Education at 1747 N. Market Blvd, Suite 225, Sacramento, CA 95834, www.bppe.ca.gov, toll-free telephone number (888)370-7589 or by fax (916)263-1897.

Student Name – Print	
Student Signature	Date
School Official	Date



Definitions

- "Number of Students who Began the Program" means the number of students who began a program who were scheduled to complete the program within 100% of the published program length within the reporting calendar year and excludes all students who cancelled during the cancellation period.
- "Students Available for Graduation" is the number of students who began the program minus the number of students who have died, been incarcerated, or been called to active military duty.
- "Number of On-time Graduates" is the number of students who completed the program within 100% of the published program length within the reporting calendar year.
- "On-time Completion Rate" is the number of on-time graduates divided by the number of students available for graduation.
- "150% Graduates" is the number of students who completed the program within 150% of the program length (includes on-time graduates).
- "150% Completion Rate" is the number of students who completed the program in the reported calendar year within 150% of the published program length, including on-time graduates, divided by the number of students available for graduation.
- "Graduates Available for Employment" means the number of graduates minus the number of graduates unavailable for employment.
- "Graduates Unavailable for Employment" means the graduates who, after graduation,
 die, become incarcerated, are called to active military duty, are international students that
 leave the United States or do not have a visa allowing employment in the United States,
 or continuing their education in an accredited or bureau-approved postsecondary
 institution.
- "Graduates Employed in the Field" means graduates who beginning within six months after a student completes the applicable educational program are gainfully employed, whose employment has been reported, and for whom the institution has documented verification of employment. For occupations for which the state requires passing an examination available after a student completes an applicable educational program.
- "Placement Rate Employed in the Field" is calculated by dividing the number of graduates gainfully employed in the filed by the number of graduates available for employment.
- "Number of Graduates Taking Exam" is the number of graduates who took the first available exam in the reported calendar year.
- "First Available Exam Date" is the date for the first available exam after a student completed a program.





- "Passage Rate" is calculated by dividing the number of graduates who passed the exam by the number of graduates who took the reported licensing exam.
- "Number Who Passed First Available Exam" is the number of graduates who took and passed the first available licensing exam after completing the program.
- "No Salary Information Reported" is the number of graduates for whom, after making reasonable attempts, the school was not able to obtain salary information.



Student's Right To Cancel

- 1. You may cancel your contract for school, without any penalty or obligation up to and including the seventh calendar day following your first class session as described in the Notice of Cancellation form that will be given to you at the first class you attend.
 - Read the Notice of Cancellation form for an explanation of your cancellation rights and responsibilities. If you have lost your Notice of Cancellation form, ask the school for a sample copy.
- 2. After the end of the cancellation period, you also have the right to stop school at any time, and you have the right to receive a refund for the part of the course not taken. Your refund rights are described in the contract. If you have lost your contract, ask the school for a description of the refund policy
- 3. If the school closes before you graduate, you may be entitled to a refund. Contact the Bureau for Private Postsecondary Education at the address and telephone number printed below for information.
- 4. If you have any complaints, questions, or problems which you cannot work out with the school, write or call:

Bureau for Private Postsecondary Education PO Box 980818 Sacramento, CA 95798-0818 (916) 574-7774

Student's Initials:	Date:	
Initial only after you hav	e had sufficient time to rea	ad and understand the information



SCHOOL PERFORMANCE FACT SHEET CALENDAR YEARS 2021 & 2022

Health Care Administration, BA – 15 Months

On-Time Completion Rates (Graduation Rates)

Includes data for the two calendar years prior to reporting.

Calendar Year	Number of Students Who Began the Program	Students Available for Graduation	Number of On-Time Graduates	On-Time Completion Rate
2021	8	8	4	50%
2022	10	10	3	30%

Student's Initials:	Date:

Initial only after you have had sufficient time to read and understand the information.

Students Completing Within 150% of the Published Program Length

Calendar Year	Number of Students Who Began the Program	Students Available for Graduation	150% Graduates	150% Completion Rate
2019	7	7	3	43%
2020	3	3	3	100%
2021	8	8	5	63%
2022	10	10	5	50%

Student's Initials:	Date:

Initial only after you have had sufficient time to read and understand the information.



Job Placement Rates

Includes data for the two calendar years prior to reporting.

Calendar Year	Number of Students Who Began Program	Number of Graduates	Graduates Available for Employment	Graduates Employed in the Field	Placement Rate % Employed in the Field
2021	8	5	3	3	100%
2022	10	5	5	2	40%

You may obtain from the institution a list of the employment positions determined to be in the field for which a student received education and training by contacting the Director of Career Services.

Gainfully Employed Categories

Includes data for the two calendar years prior to reporting.

Part-Time vs. Full-Time Employment

Calendar	Graduates	Graduates Employed	Total Graduates
Year	Employed in the Field 20-29 Hours per Week	in the Field at Least 30 Hours per Week	Employed in the Field
2021	0	3	3
2022	2	0	2

Student's Initials:	Date:
Initial only after you have had s	ufficient time to read and understand the information



Single Position vs. Concurrent Aggregated Position

Calendar Year	Graduates Employed in the Field in a Single Position	Graduates Employed in the Field in Concurrent Aggregated Positions	Total Graduates Employed in the Field
2021	3	0	3
2022		0	2

Self-Employed / Freelance Positions

Calendar	Graduates Employed who are Self-	Total Graduate
Year	Employed or Working Freelance	Employed in the Field
2021	0	3
2022	0	2

Institutional Employment

Calendar Year	Graduates Employed in the Field who are Employed by the Institution, an Employer Owned by the Institution, or an Employer who Shares Ownership with the Institution.	Total Graduates Employed in the Field
2021	0	3
2022	0	2

N. 1 (9 T '(' 1	D /	
Student's Initials:	Date:	

Initial only after you have had sufficient time to read and understand the information.



License Examination Passage Rates

Includes data for the two calendar years prior to reporting. This program does not have a license examination.

Calendar Year	Number of Graduates in Calendar Year	Number of Graduates Taking Exam	Number Who Passed First Available Exam	Number Who Failed First Available Exam	Passage Rate
2021	NA	NA	NA	NA	NA
2022	NA	NA	NA	NA	NA

Licensure examination passage data is not available from the state agency administering the examination. We are unable to collect data from 0 graduates.

Student's Initials:	Date:
Initial only after you have had s	ufficient time to read and understand the information.



Salary and Wage Information

Includes data for the two calendar years prior to reporting.

Annual salary and wages reported for graduates employed in the field.

Calen	Graduate	Gradua	\$15,0	\$40,0	\$45,0	\$50,0	\$100,0	No
dar	S	tes	01 -	01 -	01 -	01 -	01 -	Salary
Year	Available	Employ	\$20,0	\$45,0	\$50,0	\$55,0	\$105,0	Report
	for	ed in	00	00	00	00	00	ed
	Employm	Field						
	ent							
2021	3	3	0	2	0	0	1	0
2022	5	2	0	0	1	1	0	0

A list of sources used to substantiate salary disclosures is available from the school. Please see the Director of Career Services.

Student's Initials: ______ Date: ______

Initial only after you have had sufficient time to read and understand the information.

Cost of Educational Program

Total charges for the program for students completing on-time in 2022: \$26,468. Total charges may be higher for students that do not complete on-time.

Total charges for the program for students completing on-time in 2021: \$26,416. Total charges may be higher for students that do not complete on-time.

Student's Initials:	 Date:	

Initial only after you have had sufficient time to read and understand the information.



Federal Student Loan Debt

Calendar	Most recent	The	The average	The
Year(s)	three-year	percentage of	amount of	percentage of
	cohort default	enrolled	federal student	graduates in
	rate, as	students in	loan debt of	2021/2022
	reported by the	2021/2022	2021/2022	who took out
	United State	receiving	graduates who	federal
	Department of	federal	took out	student loans
	Education ¹	student loans	federal student	to pay for this
		to pay for this	loans at this	program.
		program.	institution.	
2021	0.70%	74%	\$17,636	43%
2022	0.00%	63%	\$16,706	80%

¹The percentage of students who defaulted on their federal student loans is called the Cohort Default Rate (CDR). It shows the percentage of this school's students who were more than 270 days (9 months) behind on their federal student loans within three years of when the first payment was due. This is the most recent CDR reported by the U.S. Department of Education.

Initial only after you have had sufficient time to read and understand the information.





This fact sheet is filed with the Bureau for Private Postsecondary Education. Regardless of any information you may have relating to completion rates, placement rates, starting salaries, or license exam passage rates, this fact sheet contains the information as calculated pursuant to state law.

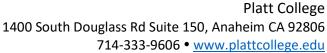
Any questions a student may have regarding this fact sheet that have not been satisfactorily answered by the institution may be directed to the Bureau for Private Postsecondary Education at 1747 N. Market Blvd, Suite 225, Sacramento, CA 95834, www.bppe.ca.gov, toll-free telephone number (888)370-7589 or by fax (916)263-1897.

Student Name – Print	
Student Signature	Date
School Official	Date



Definitions

- "Number of Students who Began the Program" means the number of students who began a program who were scheduled to complete the program within 100% of the published program length within the reporting calendar year and excludes all students who cancelled during the cancellation period.
- "Students Available for Graduation" is the number of students who began the program minus the number of students who have died, been incarcerated, or been called to active military duty.
- "Number of On-time Graduates" is the number of students who completed the program within 100% of the published program length within the reporting calendar year.
- "On-time Completion Rate" is the number of on-time graduates divided by the number of students available for graduation.
- "150% Graduates" is the number of students who completed the program within 150% of the program length (includes on-time graduates).
- "150% Completion Rate" is the number of students who completed the program in the reported calendar year within 150% of the published program length, including on-time graduates, divided by the number of students available for graduation.
- "Graduates Available for Employment" means the number of graduates minus the number of graduates unavailable for employment.
- "Graduates Unavailable for Employment" means the graduates who, after graduation,
 die, become incarcerated, are called to active military duty, are international students that
 leave the United States or do not have a visa allowing employment in the United States,
 or continuing their education in an accredited or bureau-approved postsecondary
 institution.
- "Graduates Employed in the Field" means graduates who beginning within six months after a student completes the applicable educational program are gainfully employed, whose employment has been reported, and for whom the institution has documented verification of employment. For occupations for which the state requires passing an examination available after a student completes an applicable educational program.
- "Placement Rate Employed in the Field" is calculated by dividing the number of graduates gainfully employed in the filed by the number of graduates available for employment.





- "Number of Graduates Taking Exam" is the number of graduates who took the first available exam in the reported calendar year.
- "First Available Exam Date" is the date for the first available exam after a student completed a program.
- "Passage Rate" is calculated by dividing the number of graduates who passed the exam by the number of graduates who took the reported licensing exam.
- "Number Who Passed First Available Exam" is the number of graduates who took and passed the first available licensing exam after completing the program.
- "No Salary Information Reported" is the number of graduates for whom, after making reasonable attempts, the school was not able to obtain salary information.



Student's Right To Cancel

1. You may cancel your contract for school, without any penalty or obligation up to and including the seventh calendar day following your first class session as described in the Notice of Cancellation form that will be given to you at the first class you attend.

Read the Notice of Cancellation form for an explanation of your cancellation rights and responsibilities. If you have lost your Notice of Cancellation form, ask the school for a sample copy.

- 2. After the end of the cancellation period, you also have the right to stop school at any time, and you have the right to receive a refund for the part of the course not taken. Your refund rights are described in the contract. If you have lost your contract, ask the school for a description of the refund policy
- 3. If the school closes before you graduate, you may be entitled to a refund. Contact the Bureau for Private Postsecondary Education at the address and telephone number printed below for information.
- 4. If you have any complaints, questions, or problems which you cannot work out with the school, write or call:

Bureau for Private Postsecondary Education PO Box 980818 Sacramento, CA 95798-0818 (916) 574-7774

Student's Initials:		Date:				
Initial only after	you have had suff	ficient time to	read and u	understand	the informa	ation



SCHOOL PERFORMANCE FACT SHEET

CALENDAR YEARS 2021 & 2022

Diagnostic Medical Sonography

Concentration in Health Care Management, BS – 27 Months

On-Time Completion Rates (Graduation Rates)

Includes data for the two calendar years prior to reporting.

Calendar Year	Number of Students Who Began the Program	Students Available for Graduation	Number of On-Time Graduates	On-Time Completion Rate
2021	33	33	30	91%
2022	24	24	24	100%

Student's Initials: Date:			Student's Initials:	Stud
---------------------------	--	--	---------------------	------

Initial only after you have had sufficient time to read and understand the information.

Job Placement Rates

Includes data for the two calendar years prior to reporting.

Calendar Year	Number of Students Who Began Program	Number of Graduates	Graduates Available for Employment	Graduates Employed in the Field	Placement Rate % Employed in the Field
2021	33	30	16	5	31%
2022	24	24	22	8	36%

You may obtain from the institution a list of the employment positions determined to be in the field for which a student received education and training by contacting the Director of Career Services.



Gainfully Employed Categories

Includes data for the two calendar years prior to reporting.

Part-Time vs. Full-Time Employment

Calendar Year	Graduates Employed in the Field 20-29 Hours per Week	Graduates Employed in the Field at Least 30 Hours per Week	Total Graduates Employed in the Field
2021	1	4	5
2022	2	6	8

Student's Initials:	Date:
Initial only after you have had s	ufficient time to read and understand the information.

Calendar Year	Graduates Employed in the Field in a Single Position	Graduates Employed in the Field in Concurrent Aggregated Positions	Total Graduates Employed in the Field
2021	5	0	5
2022	8	0	8

Single Position vs. Concurrent Aggregated Position

Self-Employed / Freelance Positions

Calendar Year	Graduates Employed who are Self- Employed or Working Freelance	Total Graduate Employed in the Field
2021	0	5
2022	0	8



Institutional Employment

Calendar Year	Graduates Employed in the Field who are Employed by the Institution, an Employer Owned by the Institution, or an Employer who Shares Ownership with the Institution.	Total Graduates Employed in the Field
2021	0	5
2022	0	8

Student's Initials:		Date:			
Initial only after y	you have had s	ufficient time to	read and un	derstand the	e information.

License Examination Passage Rates

Includes data for the two calendar years prior to reporting. This program does not have a license examination.

Calendar Year	Number of Graduates in Calendar Year	Number of Graduates Taking Exam	Number Who Passed First Available Exam	Number Who Failed First Available Exam	Passage Rate
2021	NA	NA	NA	NA	NA
2022	NA	NA	NA	NA	NA

Licensure examination passage data is not available from the state agency administering the examination. We are unable to collect data from 0 graduates.

Student's Initials:	Date:
Initial only after you have had s	ufficient time to read and understand the information.



Salary and Wage Information

Includes data for the two calendar years prior to reporting.

Annual salary and wages reported for graduates employed in the field.

Cale nda r Yea r	Grad uates Avail able for Empl oyme nt	Gra duat es Emp loye d in Field	\$15 ,00 1 - \$20 ,00	\$30 ,00 1 - \$35 ,00 0	\$35 ,00 1 - \$40 ,00	\$40 ,00 1 - \$45 ,00	\$55 ,00 1 - \$60 ,00 0.	\$60 ,00 1 - \$65 ,00 0	\$65 ,00 1 - \$70 ,00	\$75 ,00 1 - \$80 ,00	\$90 ,00 1 - \$95 ,00	No Sala ry Rep orte d
202 1	16	5	0	2	1	0	0	0	0	1	1	0
202 2	22	8	1	1	1	1	1	1	1	0	0	1

A list of sources used to substantiate salary disclosures is available from the school. Please see the Director of Career Services.

Student's Initials:	Date:	
Initial only after yo	u have had sufficient time	to read and understand the information.

Cost of Educational Program

Total charges for the program for students completing on-time in 2022: \$62,035. Total charges may be higher for students that do not complete on-time.

Total charges for the program for students completing on-time in 2021: \$66,405. Total charges may be higher for students that do not complete on-time.

Initial only after you have had sufficient time to read and understand the information of the sufficient time to read and understand the information of the sufficient time to read and understand the information of the sufficient time to read and understand the information of the sufficient time to read and understand the information of the sufficient time to read and understand the information of the sufficient time to read and understand the information of the sufficient time to read and understand the information of the sufficient time to read and understand the information of the sufficient time to read and understand the information of the sufficient time to read and understand the information of the sufficient time to read and understand the information of the sufficient time to read and understand the sufficient time time time to read and understand the sufficient time time time time time time time tim	mation.
Student's Initials: Date:	



Federal Student Loan Debt

Calendar	Most recent	The	The average	The
Year(s)	three-year	percentage of	amount of	percentage of
	cohort default	enrolled	federal student	graduates in
	rate, as	students in	loan debt of	2021/2022
	reported by the	2021/2022	2021/2022	who took out
	United State	receiving	graduates who	federal
	Department of	federal	took out	student loans
	Education ¹	student loans	federal student	to pay for this
		to pay for this	loans at this	program.
		program.	institution.	
2021	0.70%	90%	\$17,636	29%
2022	0.00%	77%	\$16,706	96%

¹The percentage of students who defaulted on their federal student loans is called the Cohort Default Rate (CDR). It shows the percentage of this school's students who were more than 270 days (9 months) behind on their federal student loans within three years of when the first payment was due. This is the most recent CDR reported by the U.S. Department of Education.

		_	-	_		
Student's Initials:	 Date:	 				

Initial only after you have had sufficient time to read and understand the information.





This fact sheet is filed with the Bureau for Private Postsecondary Education. Regardless of any information you may have relating to completion rates, placement rates, starting salaries, or license exam passage rates, this fact sheet contains the information as calculated pursuant to state law.

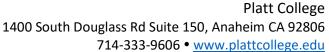
Any questions a student may have regarding this fact sheet that have not been satisfactorily answered by the institution may be directed to the Bureau for Private Postsecondary Education at 1747 N. Market Blvd, Suite 225, Sacramento, CA 95834, www.bppe.ca.gov, toll-free telephone number (888)370-7589 or by fax (916)263-1897.

Student Name – Print		
Student Signature	Date	
School Official	Date	



Definitions

- "Number of Students who Began the Program" means the number of students who began a program who were scheduled to complete the program within 100% of the published program length within the reporting calendar year and excludes all students who cancelled during the cancellation period.
- "Students Available for Graduation" is the number of students who began the program minus the number of students who have died, been incarcerated, or been called to active military duty.
- "Number of On-time Graduates" is the number of students who completed the program within 100% of the published program length within the reporting calendar year.
- "On-time Completion Rate" is the number of on-time graduates divided by the number of students available for graduation.
- "150% Graduates" is the number of students who completed the program within 150% of the program length (includes on-time graduates).
- "150% Completion Rate" is the number of students who completed the program in the reported calendar year within 150% of the published program length, including on-time graduates, divided by the number of students available for graduation.
- "Graduates Available for Employment" means the number of graduates minus the number of graduates unavailable for employment.
- "Graduates Unavailable for Employment" means the graduates who, after graduation,
 die, become incarcerated, are called to active military duty, are international students that
 leave the United States or do not have a visa allowing employment in the United States,
 or continuing their education in an accredited or bureau-approved postsecondary
 institution.
- "Graduates Employed in the Field" means graduates who beginning within six months after a student completes the applicable educational program are gainfully employed, whose employment has been reported, and for whom the institution has documented verification of employment. For occupations for which the state requires passing an examination available after a student completes an applicable educational program.
- "Placement Rate Employed in the Field" is calculated by dividing the number of graduates gainfully employed in the filed by the number of graduates available for employment.





- "Number of Graduates Taking Exam" is the number of graduates who took the first available exam in the reported calendar year.
- "First Available Exam Date" is the date for the first available exam after a student completed a program.
- "Passage Rate" is calculated by dividing the number of graduates who passed the exam by the number of graduates who took the reported licensing exam.
- "Number Who Passed First Available Exam" is the number of graduates who took and passed the first available licensing exam after completing the program.
- "No Salary Information Reported" is the number of graduates for whom, after making reasonable attempts, the school was not able to obtain salary information.



Student's Right To Cancel

1.	You may cancel your contract for school, without any penalty or obligation up to and
	including the seventh calendar day following your first class session as described in the
	Notice of Cancellation form that will be given to you at the first class you attend.

Read the Notice of Cancellation form for an explanation of your cancellation rights and responsibilities. If you have lost your Notice of Cancellation form, ask the school for a sample copy.

- 2. After the end of the cancellation period, you also have the right to stop school at any time, and you have the right to receive a refund for the part of the course not taken. Your refund rights are described in the contract. If you have lost your contract, ask the school for a description of the refund policy
- 3. If the school closes before you graduate, you may be entitled to a refund. Contact the Bureau for Private Postsecondary Education at the address and telephone number printed below for information.
- 4. If you have any complaints, questions, or problems which you cannot work out with the school, write or call:

Bureau for Private Postsecondary Education PO Box 980818 Sacramento, CA 95798-0818 (916) 574-7774

Student's Initials: _	Date: _			
Initial only after yo	u have had sufficient ti	ime to read and	understand the	information.



SCHOOL PERFORMANCE FACT SHEET CALENDAR YEARS 2021 & 2022

Diagnostic Medical Sonography Concentration in Health Care Management, BS Hybrid – 27 Months

On-Time Completion Rates (Graduation Rates)

Includes data for the two calendar years prior to reporting.

Calendar Year	Number of Students Who Began the Program	Students Available for Graduation	Number of On-Time Graduates	On-Time Completion Rate	
2021	*	*	*	*	
2022	*	*	*	*	

Student's Initials:	Date:
Student 8 militars.	Date.

Initial only after you have had sufficient time to read and understand the information.

Job Placement Rates

Includes data for the two calendar years prior to reporting.

Calendar	Number	Number of	Graduates	Graduates	Placement
Year	of	Graduates	Available for	Employed	Rate %
	Students		Employment	in the Field	Employed
	Who				in the Field
	Began				
	Program				
2021	*	*	*	*	*
2022	*	*	*	*	*



You may obtain from the institution a list of the employment positions determined to be in the field for which a student received education and training by contacting the Director of Career Services.

Gainfully Employed Categories

Includes data for the two calendar years prior to reporting.

Part-Time vs. Full-Time Employment

Calendar Year	Graduates Employed in the Field 20-29 Hours per Week	Graduates Employed in the Field at Least 30 Hours per Week	Total Graduates Employed in the Field
2021	*	*	*
2022	*	*	*

Student's Initials:	Date:	

Initial only after you have had sufficient time to read and understand the information.

Single Position vs. Concurrent Aggregated Position

Calendar	Graduates	Graduates Employed in	Total Graduates
Year	Employed in the	the Field in Concurrent	Employed in the
	Field in a Single	Aggregated Positions	Field
	Position		
2021	*	*	*
2022	*	*	*

Self-Employed / Freelance Positions

Calendar	Graduates Employed who are Self-	Total Graduate
Year	Employed or Working Freelance	Employed in the Field
2021	*	*
2022	*	*



Institutional Employment

Calendar	Graduates Employed in the Field who are	Total Graduates
Year	Employed by the Institution, an Employer	Employed in the
	Owned by the Institution, or an Employer	Field
	who Shares Ownership with the Institution.	
2021	*	*
2022	*	*

Student's Initials:	Date:
Initial only after you have had s	ufficient time to read and understand the information

License Examination Passage Rates

Includes data for the two calendar years prior to reporting. This program does not have a license examination.

Calendar Year	Number of Graduates in Calendar Year	Number of Graduates Taking Exam	Number Who Passed First Available Exam	Number Who Failed First Available Exam	Passage Rate
2021	NA	NA	NA	NA	NA
2022	NA	NA	NA	NA	NA

Licensure examination passage data is not available from the state agency administering the examination. We are unable to collect data from 0 graduates.

Student's Initials:	Date:
Initial only after you have had s	ufficient time to read and understand the information.



Salary and Wage Information

Includes data for the two calendar years prior to reporting.

Annual salary and wages reported for graduates employed in the field.

Calend ar Year	Graduates Available for Employme nt	Graduat es Employe d in Field	\$35,00 1 - \$40,00 0	\$40,00 1 - \$45,00 0	\$45,00 1 - \$50,00 0	\$50,00 1 - \$55,00 0	No Salary Reporte d
2021	*	*	*	*	*	*	*
2022	*	*	*	*	*	*	*

A list of sources used to substantiate salary disclosures is available from the school. Please see the Director of Career Services.

Student's Initials: ______ Date: ______

Initial only after you have had sufficient time to read and understand the information.

Cost of Educational Program

Total charges for the program for students completing on-time in 2022: \$62,035. Total charges may be higher for students that do not complete on-time.

Total charges for the program for students completing on-time in 2021: \$66,405. Total charges may be higher for students that do not complete on-time.

Student's Initials:	Date:
Initial only after you have had s	ufficient time to read and understand the information.



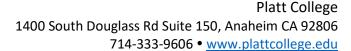
Federal Student Loan Debt

Calendar	Most recent	The	The average	The
Year(s)	three-year	percentage of	amount of	percentage of
	cohort default	enrolled	federal student	graduates in
	rate, as	students in	loan debt of	2021/2022
	reported by	2021/2022	2021/2022	who took out
	the United	receiving	graduates who	federal
	State	federal	took out	student loans
	Department of	student loans	federal student	to pay for this
	Education ¹	to pay for this	loans at this	program.
		program.	institution.	
2021	0.70%	*	\$17,636	*
2022	0.00%	*	\$16,706	*

The percentage of students who defaulted on their federal student loans is called the Cohort Default Rate (CDR). It shows the percentage of this school's students who were more than 270 days (9 months) behind on their federal student loans within three years of when the first payment was due. This is the most recent CDR reported by the U.S. Department of Education.

Student's Initials:	Date:	
---------------------	-------	--

Initial only after you have had sufficient time to read and understand the information.





This fact sheet is filed with the Bureau for Private Postsecondary Education. Regardless of any information you may have relating to completion rates, placement rates, starting salaries, or license exam passage rates, this fact sheet contains the information as calculated pursuant to state law.

Any questions a student may have regarding this fact sheet that have not been satisfactorily answered by the institution may be directed to the Bureau for Private Postsecondary Education at 1747 N. Market Blvd, Suite 225, Sacramento, CA 95834, www.bppe.ca.gov, toll-free telephone number (888)370-7589 or by fax (916)263-1897.

Student Name – Print	
Statent Name Timt	
Student Signature	Date
School Official	

*This program is new. Therefore, the number of students who graduate, the number of students who are placed, or the starting salary you can earn after finishing the educational program are unknown at this time. Information regarding general salary and placement statistics may be available for government sources or from the institution, but is not equivalent to actual performance data. This program was approved by the Bureau on 3/24/2021. As of 12/1/2024, two full years of data for this program will be available.



Definitions

- "Number of Students who Began the Program" means the number of students who began a program who were scheduled to complete the program within 100% of the published program length within the reporting calendar year and excludes all students who cancelled during the cancellation period.
- "Students Available for Graduation" is the number of students who began the program minus the number of students who have died, been incarcerated, or been called to active military duty.
- "Number of On-time Graduates" is the number of students who completed the program within 100% of the published program length within the reporting calendar year.
- "On-time Completion Rate" is the number of on-time graduates divided by the number of students available for graduation.
- "150% Graduates" is the number of students who completed the program within 150% of the program length (includes on-time graduates).
- "150% Completion Rate" is the number of students who completed the program in the reported calendar year within 150% of the published program length, including on-time graduates, divided by the number of students available for graduation.
- "Graduates Available for Employment" means the number of graduates minus the number of graduates unavailable for employment.
- "Graduates Unavailable for Employment" means the graduates who, after graduation,
 die, become incarcerated, are called to active military duty, are international students that
 leave the United States or do not have a visa allowing employment in the United States,
 or continuing their education in an accredited or bureau-approved postsecondary
 institution.
- "Graduates Employed in the Field" means graduates who beginning within six months after a student completes the applicable educational program are gainfully employed, whose employment has been reported, and for whom the institution has documented verification of employment. For occupations for which the state requires passing an examination available after a student completes an applicable educational program.
- "Placement Rate Employed in the Field" is calculated by dividing the number of graduates gainfully employed in the filed by the number of graduates available for employment.
- "Number of Graduates Taking Exam" is the number of graduates who took the first available exam in the reported calendar year.
- "First Available Exam Date" is the date for the first available exam after a student completed a program.





- "Passage Rate" is calculated by dividing the number of graduates who passed the exam by the number of graduates who took the reported licensing exam.
- "Number Who Passed First Available Exam" is the number of graduates who took and passed the first available licensing exam after completing the program.
- "No Salary Information Reported" is the number of graduates for whom, after making reasonable attempts, the school was not able to obtain salary information.



Student's Right To Cancel

1. You may cancel your contract for school, without any penalty or obligation up to and including the seventh calendar day following your first class session as described in the Notice of Cancellation form that will be given to you at the first class you attend.

Read the Notice of Cancellation form for an explanation of your cancellation rights and responsibilities. If you have lost your Notice of Cancellation form, ask the school for a sample copy.

- 2. After the end of the cancellation period, you also have the right to stop school at any time, and you have the right to receive a refund for the part of the course not taken. Your refund rights are described in the contract. If you have lost your contract, ask the school for a description of the refund policy
- 3. If the school closes before you graduate, you may be entitled to a refund. Contact the Bureau for Private Postsecondary Education at the address and telephone number printed below for information.
- 4. If you have any complaints, questions, or problems which you cannot work out with the school, write or call:

Bureau for Private Postsecondary Education PO Box 980818 Sacramento, CA 95798-0818 (916) 574-7774

Student's Initials:	Date:	
Initial only after you have	e had sufficient time to read	and understand the information



SCHOOL PERFORMANCE FACT SHEET CALENDAR YEARS 2021 & 2022

Certified Nurse Assistant, Certificate—2 Months On-Time Completion Rates (Graduation Rates)

Includes data for the two calendar years prior to reporting.

Calendar Year	Number of Students Who Began the Program	Students Available for Graduation	Number of On-Time Graduates	On-Time Completion Rate
2021	0	0	0	0%
2022	4	4	4	100%

Student's Initials:	Date:	
---------------------	-------	--

Initial only after you have had sufficient time to read and understand the information.

Job Placement Rates

Includes data for the two calendar years prior to reporting.

Calendar Year	Number of Students Who Began Program	Number of Graduates	Graduates Available for Employment	Graduates Employed in the Field	Placement Rate % Employed in the Field
2021	0	0	0	0	0%
2022	4	4	4	4	100%

You may obtain from the institution a list of the employment positions determined to be in the field for which a student received education and training by contacting the Director of Career Services.



Gainfully Employed Categories

Includes data for the two calendar years prior to reporting.

Part-Time vs. Full-Time Employment

Calendar Year	Graduates Employed in the Field 20-29 Hours per Week	Graduates Employed in the Field at Least 30 Hours per Week	Total Graduates Employed in the Field
2021	0	0	0
2022	2	2	4

Student's Initials:	_ Date:
Initial only after you have had	sufficient time to read and understand the information.

Single Position vs. Concurrent Aggregated Position

Calendar Year	Graduates Employed in the Field in a Single Position	Graduates Employed in the Field in Concurrent Aggregated Positions	Total Graduates Employed in the Field
2021	0	0	0
2022	4	0	4

Self-Employed / Freelance Positions

Calendar	Graduates Employed who are Self-	Total Graduate
Year	Employed or Working Freelance	Employed in the Field
2021	0	0
2022	0	4



Institutional Employment

Calendar Year	Graduates Employed in the Field who are Employed by the Institution, an Employer Owned by the Institution, or an Employer who Shares Ownership with the Institution.	Total Graduates Employed in the Field
2021	0	0
2022	0	4

Student's Initials:		Date:		
Initial only after y	you have had suf	fficient time to read	and understand t	the information.

License Examination Passage Rates

Includes data for the two calendar years prior to reporting. This program does not have a license examination.

Calendar Year	Number of Graduates in Calendar Year	Number of Graduates Taking Exam	Number Who Passed First Available Exam	Number Who Failed First Available Exam	Passage Rate
2021	0	0	0	0	0%
2022	4	4	3	1	75%

Licensure examination passage data is not available from the state agency administering the examination. We are unable to collect data from 0 graduates.

-	vou have had sufficien	t time to read and understand the information.
Student's Initials:	Date:	



Salary and Wage Information

Includes data for the two calendar years prior to reporting.

Annual salary and wages reported for graduates employed in the field.

Calen	Graduat	Gradu	\$15 ,	\$20 ,	\$25,	\$30,	\$35,	\$40,	No
dar	es	ates	001 -	001 -	001 -	001 -	001 -	001 -	Salar
Year	Availabl	Emplo	\$20 ,	\$25,	\$30,	\$35,	\$40,	\$45,	\mathbf{y}
	e for	yed in	000	000	000	000	000	000	Repor
	Employ	Field							ted
	ment								
2021	0	0	0	0	0	0	0	0	0
2022	4	4	1	2	0	0	0	1	0

A list of sources used to substantiate salary disclosures is available from the school. Please see the Director of Career Services.

Student's Initials:	Date:	

Initial only after you have had sufficient time to read and understand the information.

Cost of Educational Program

Total charges for the program for students completing on-time in 2022: \$2,035. Total charges may be higher for student that do not complete on-time.

Total charges for the program for students completing on-time in 2021: \$2,031. Total charges may be higher for student that do not complete on-time.

Initial only after you have had s	ufficient time to read and understand the information.
Student's Initials:	Date:



Federal Student Loan Debt

Calendar	Most recent	The	The average	The
Year(s)	three-year	percentage of	amount of	percentage of
	cohort default	enrolled	federal student	graduates in
	rate, as	students in	loan debt of	2021/2022
	reported by the	2021/2022	2021/2022	who took out
	United State	receiving	graduates who	federal
	Department of	federal	took out	student loans
	Education ¹	student loans	federal student	to pay for this
		to pay for this	loans at this	program.
		program.	institution.	
2021	0.70%	program.	institution. \$17,636	0%

¹The percentage of students who defaulted on their federal student loans is called the Cohort Default Rate (CDR). It shows the percentage of this school's students who were more than 270 days (9 months) behind on their federal student loans within three years of when the first payment was due. This is the most recent CDR reported by the U.S. Department of Education.

Student's Initials:	Date:
---------------------	-------

Initial only after you have had sufficient time to read and understand the information.



Platt College 1400 South Douglass Rd Suite 150, Anaheim CA 92806 714-333-9606 • www.plattcollege.edu

This fact sheet is filed with the Bureau for Private Postsecondary Education. Regardless of any information you may have relating to completion rates, placement rates, starting salaries, or license exam passage rates, this fact sheet contains the information as calculated pursuant to state law.

Any questions a student may have regarding this fact sheet that have not been satisfactorily answered by the institution may be directed to the Bureau for Private Postsecondary Education at 1747 N. Market Blvd, Suite 225, Sacramento, CA 95834, www.bppe.ca.gov, toll-free telephone number (888)370-7589 or by fax (916)263-1897.

Student Name – Print		
Student Signature		
School Official	Date	

Definitions



- "Number of Students who Began the Program" means the number of students who began a program who were scheduled to complete the program within 100% of the published program length within the reporting calendar year and excludes all students who cancelled during the cancellation period.
- "Students Available for Graduation" is the number of students who began the program minus the number of students who have died, been incarcerated, or been called to active military duty.
- "Number of On-time Graduates" is the number of students who completed the program within 100% of the published program length within the reporting calendar year.
- "On-time Completion Rate" is the number of on-time graduates divided by the number of students available for graduation.
- "150% Graduates" is the number of students who completed the program within 150% of the program length (includes on-time graduates).
- "150% Completion Rate" is the number of students who completed the program in the reported calendar year within 150% of the published program length, including on-time graduates, divided by the number of students available for graduation.
- "Graduates Available for Employment" means the number of graduates minus the number of graduates unavailable for employment.
- "Graduates Unavailable for Employment" means the graduates who, after graduation,
 die, become incarcerated, are called to active military duty, are international students that
 leave the United States or do not have a visa allowing employment in the United States,
 or continuing their education in an accredited or bureau-approved postsecondary
 institution.
- "Graduates Employed in the Field" means graduates who beginning within six months after a student completes the applicable educational program are gainfully employed, whose employment has been reported, and for whom the institution has documented verification of employment. For occupations for which the state requires passing an examination available after a student completes an applicable educational program.
- "Placement Rate Employed in the Field" is calculated by dividing the number of graduates gainfully employed in the filed by the number of graduates available for employment.
- "Number of Graduates Taking Exam" is the number of graduates who took the first available exam in the reported calendar year.
- "First Available Exam Date" is the date for the first available exam after a student completed a program.
- "Passage Rate" is calculated by dividing the number of graduates who passed the exam by the number of graduates who took the reported licensing exam.



Platt College 1400 South Douglass Rd Suite 150, Anaheim CA 92806 714-333-9606 • www.plattcollege.edu

- "Number Who Passed First Available Exam" is the number of graduates who took and passed the first available licensing exam after completing the program.
- "No Salary Information Reported" is the number of graduates for whom, after making reasonable attempts, the school was not able to obtain salary information.



Student's Right To Cancel

- 1. You may cancel your contract for school, without any penalty or obligation up to and including the seventh calendar day following your first class session as described in the Notice of Cancellation form that will be given to you at the first class you attend.
 - Read the Notice of Cancellation form for an explanation of your cancellation rights and responsibilities. If you have lost your Notice of Cancellation form, ask the school for a sample copy.
- 2. After the end of the cancellation period, you also have the right to stop school at any time, and you have the right to receive a refund for the part of the course not taken. Your refund rights are described in the contract. If you have lost your contract, ask the school for a description of the refund policy
- 3. If the school closes before you graduate, you may be entitled to a refund. Contact the Bureau for Private Postsecondary Education at the address and telephone number printed below for information.
- 4. If you have any complaints, questions, or problems which you cannot work out with the school, write or call:

Bureau for Private Postsecondary Education PO Box 980818 Sacramento, CA 95798-0818 (916) 574-7774

Student's Initials: _	Date: _			
Initial only after yo	u have had sufficient t	ime to read and	understand th	e information